

# WIPRO LIGHTING



# **PRICE LIST 2012**

Effective June 1, 2012

Light is life. Light inspires and motivates us. Light not only enables us to see; it also affects our mood and sense of well-being.





# experience light

At Wipro Lighting, we innovate with light... we inspire with light. we explore various facets of light to illuminate ideas and enrich human experiences.



• Discontinued Products pg 67 • Terms and Conditions pg 67 • Wipro Businesses pg 68-70 • Branch Addresses 70-71

# light to innovate

LEDs have re-defined the rules of luminaire design, and have given us the opportunity to present light in its new form





# At Wipro Lighting, we innovate with technology...

LEDs are a lot more than mere energy saving devices... their efficiency and easy adaptability to dynamic shapes and forms, have opened new avenues to explore, innovate with light... express with light...

# high energy savings | long life | no maintenance



White LEDs are offered in standard colour temperature of  $5000^{\circ}$ K /  $5700^{\circ}$ K [WH] Other colour temperatures are available on request.





CRES LED

LM 11

The next generation recess mounted LED luminaire for a delightful experience in modern workspaces

LM11-025-XXX-WH-XX	25 x 1W class LED	₹ 13500
LM11-036-XXX-WH-XX	36 x 1W class LED	₹ 16500



#### MY LED

 Image: Constraint of the second s



# An illuminated smile

Within the first year itself **CresLED** has illuminated over one million sq ft workspace area generating a host of happy and satisfied customers. DID YOU KNOW

# **Personal controls**

Research indicates that people felt more satisfied when they had personal control on the lighting levels at a workplace. Lighting Experts therefore look at Task Lighting as an ideal solution for improved user satisfaction.





The next generation recess mounted LED luminaire for new-age workspaces

LM14-008-XXX-WH-XX	8 W	₹ 5300
LM14-032-XXX-WH-XX	32 W	₹ 15300



# LED



#### **DISK LED**

LD 49

# Recess mounted LED downlighter with pressure die cast aluminium housing

	0	
LD49-900-XXX-60-XX	10 W	₹ 5000
LD49-161-XXX-60-XX	18 W	₹ 7250



new

#### **SPOTZ LED**

LD 35

#### Recess circular LED downlighter with prismatic collimator lens

LD35-400-XXX-50-XX	1 x 4 W class LED [white]	₹ 3150
LD70-400-XXX-50-XX	1 x 4 W class LED [textured chrome]	₹ 3150



# **Reliability with LEDs**

LEDs are highly efficient and have a long life. But these benefits are also dependent upon the right design of optics, thermal management, electronics and finally the quality of LEDs. Good quality and a reliable brand, together make an efficient LED luminaire.



#### **PLAY LED**

LD 38/46/44/41/42

# Recess mounted circular LED downlighter with special frosted diffuser

LD38-006-XXX-WH-XX	1 x 6 W class LED (Small Dia)	₹ 3450
LD46-006-XXX-WH-XX	1 x 6 W class LED	₹ 4100
LD44-012-XXX-WH-XX	2 x 6 W class LED	₹ 5750
LD41-018-XXX-WH-XX	3 x 6 W class LED	₹ 7800
LD42-024-XXX-WH-XX	4 x 6 W class LED	₹ 9500



#### **PLAY LED**

LD 36

Recess mounted circular LED downlighter with Collimator Lens

LD36-018-XXX-WH-XX

3 x 6 W class LED

₹7100





### PLAY LED

LD 30/31/32/33

# Recess mounted square/ rectangular LED downlighter with special frosted diffuser

LD30-006-XXX-WH-XX	1 x 6 W class LED (Square)	₹ 3450
LD31-012-XXX-WH-XX	2 x 6 W class LED (Rectangular)	₹ 5100
LD32-018-XXX-WH-XX	3 x 6 W class LED (Rectangular)	₹ 7100
LD33-024-XXX-WH-XX	4 x 6 W class LED (Square)	₹ 8850



#### **PLAY LED**

LD 51

Surface mounted LED downlighters for multi-utility applications

LD51-006-XXX-WH-XX	1 x 6 W class LED	₹ 4700
LD51-012-XXX-WH-XX	2 x 6 W class LED	₹ 6600



### PLAY LED – RETROFIT

LD 37/39

Recess mounted circular LED downlighter with Collimator lens suitable for retrofit solution

LD37-018-XXX-WH-XX	3 x 6 W class LED	₹7200
LD39-024-XXX-WH-XX	4 x 6 W class LED	₹8850



# PLAY LED - RETROFIT

LD 45/43/40/47

# Recess mounted circular LED downlighter suitable for retrofit solution

LD45-006-XXX-WH-XX	1 x 6 W class LED	₹ 3450
LD43-012-XXX-WH-XX	2 x 6 W class LED	₹5100
LD40-018-XXX-WH-XX	3 x 6 W class LED	₹7100
LD47-024-XXX-WH-XX	4 x 6 W class LED	₹8850





# **PLAY LED**

LD 60/61

#### Recess mounted LED swivel downlighters for accent lighting

LD60-013-XXX-WH-XX	1 x 13 class W LED	₹ 7300
LD61-026-XXX-WH-XX	2 x 13 class W LED	₹14350

# LED



### **AVIO LED**

LD 64/65

LED projector light

LD64-013-XXX-WH-XX	1 x 13 W class LED [white housing]	₹ 7900
LD65-013-XXX-WH-XX	1 x 13 W class LED [black housing]	₹ 7900



### **ORIO LED**

Designer LED streetlight with pressure die-cast housing suitable for secondary roads

LR01-012-XXX-WH-XX	2 x 6 W class LED	₹ 8100
LR01-018-XXX-WH-XX	3 x 6 W class LED	₹ 9400
LR01-024-XXX-WH-XX	4 x 6 W class LED	₹ 10700

LR 01



WEGA LED

LX 02

Surface mounted, multi-utility LED luminaire

LX02-013-160-WH-XX	1 x 13 W class LED

₹ 9725

new

DID YOU KNOW

**OrioLED** Winner of Design for Asia Award at Hong Kong

The Design for Asia Award is presented to companies and designers from around the world who have achieved success through breakthrough design. OrioLED, the winner of this prestigious award provides aesthetic elegance and conserves energy significantly.









Patented profile and superior optics in ScaiLED enable wider light distribution, delivering an optimum lighting solution.



#### **SCAI LED**

LR 20

Designer LED Streetlight with pressure die-cast housing suitable for primary roads

LR20-048-XXX-WH-XX 8 x 6 W class LED	On Request
LR20-072-XXX-WH-XX 12 x 6 W class LEE	On Request
LR20-104-XXX-WH-XX 8 x 13 W class LEE	On Request



**FORMZ LED** 


LS 06/26

#### IP 20 and IP 65 non-integral flexible LED strip light

LS06-005-120-WH-50	4.8W per mtr; 5m spool; IP20	₹ 2700
LS06-005-120-WW-50	4.8W per mtr; 5m spool; IP20	₹ 2700
LS06-005-120-BL-50	4.8W per mtr; 5m spool; IP20	₹ 2700
LS06-015-120-WH-50	14.4W per mtr; 5m spool; IP20	₹ 8500
LS06-015-120-WW-50	14.4W per mtr; 5m spool; IP20	₹ 8500
LS06-015-120-BL-50	14.4W per mtr; 5m spool; IP20	₹ 8500
LS26-005-120-WH-50	4.8W per mtr; 5m spool; IP65	₹ 4600
LS26-005-120-WW-50	4.8W per mtr; 5m spool; IP65	₹ 4600
LS26-005-120-BL-50	4.8W per mtr; 5m spool; IP65	₹ 4600
LS26-015-120-WH-50	14.4W per mtr; 5m spool; IP65	₹ 10500
LS26-015-120-WW-50	14.4W per mtr; 5m spool; IP65	₹ 10500
LS26-015-120-BL-50	14.4W per mtr; 5m spool; IP65	₹ 10200
LG40-024*	LED driver 240 V/12 V	₹ 900
LG40-078**	LED driver 240 V/12 V	₹ 2100

\*LG40-024 - 1 unit is suitable for 1 no [5m spool]. of LS06/LS26-005 \*\*LG40-078 - 1 unit is suitable for 1 no.[5m spool] of LS06/LS26-015

\* Order driver separately. Driver is for indoor use only.



FormzLED combines the efficiency of LEDs alongwith the flexibility of striplights to spice up indoor and outdoor enviornments



#### **KOLORS STRIPLIGHT**

LS 10

#### IP 68 non integral LED Striplight (0.5m and 1 m length)

LS10-003-XXX-WH-05*	3 W	24V	₹ 4850
LS10-003-XXX-WW-05*	3 W	24V	₹ 4850
LS10-003-XXX-CC-05**	3 W	24V	₹ 6650
LS10-005-XXX-WH-10*	5 W	24V	₹ 9250
LS10-005-XXX-WW-10*	5 W	24V	₹ 9250
LS10-005-XXX-CC-10**	5 W	24V	₹12600
LG24-020 DC	LED Transformer 2	240V/24V DC	₹ 3150
LG70-004	RGB Controller 11	0-220V AC	₹ 36350

Also available in Red, Green and Blue colour.

\* Order transformer LG24-020 DC separately

\*\* Order RGB controller LG70-004 separately



#### **KOLORS DOWNLIGHTER**

LD 20

#### IP 20 non integral LED downlighter

LD20-003-045-RD-XX*	3 x 1 W	350mA	₹ 3600
LD20-003-045-GR-XX*	3 x 1 W	350mA	₹ 3600
LD20-003-045-BL-XX*	3 x 1 W	350mA	₹ 3600
LD20-003-045-AM-XX*	3 x 1 W	350mA	₹ 3800
LD20-003-045-WH-XX*	3 x 1 W	350mA	₹ 3600
LD20-003-045-WW-XX*	3 x 1 W	350mA	₹ 3600
LG40-006	LED Driver 170-250	V AC/32-80V	₹ 850



#### **KOLORS BOLLARD**

#### IP 44 integral LED bollard [0.3m and 0.8m height]

LB10-003-360-WH-03	1 x 3 W	230V	₹ 7150
LB10-003-360-WW-03	1 x 3 W	230V	₹ 7150
LB10-003-360-WH-08	1 x 3 W	230V	₹ 8700
LB10-003-360-WW-08	1 x 3 W	230V	₹ 8700

LB 10

# **KolorsLED**

The latest developments in LED technology have seen substantial rise especially in architectural lighting projects adding creativity and vibrancy to urban outdoors.





### **KOLORS FLOODLIGHT**

LF 32

IP 65 non-integral LED colour changing RGB floodlight

LF32-036-015-CC-XX*	36 x 1W	24V	₹ 43950
LG70-004	RGB Control	ler 110-220V AC	₹ 36350

\* Order RGB Controller LG70-004 separately

\* Order driver LG40-006 separately





#### **KOLORS FLOODLIGHT**

LF 41

IP 65 integral LED floodlight [0.3m, 0.5m and 0.6m length]

LF41-009-016-WH-03	9 x 1 W	230V	₹ 16100
LF41-009-016-CC-03*	9 x 1 W	24V	₹ 16700
LF41-015-016-WH-05	15 x 1 W	230V	₹ 24600
LF41-015-016-CC-05*	15 x 1 W	24V	₹ 25600
LF41-021-015-WH-06	21 x 1 W	230V	₹ 28750
LF41-021-015-CC-06*	21 x 1 W	24V	₹ 29450
LG70-004	RGB Controll	er 110-220V AC	₹ 36350

Also available in Warm, White, Red, Green and Blue colour. \* Order RGB Controller LG70-004 separately



**KOLORS BUSHLIGHT** 

IP 67 integral LED bushlight

LF15-003-045-RD-XX	3 x 1 W	230V	₹ 6150
LF15-003-045-GR-XX	3 x 1 W	230V	₹ 6150
LF15-003-045-BL-XX	3 x 1 W	230V	₹ 6150
LF15-003-045-AM-XX	3 x 1 W	230V	₹ 6350
LF15-003-045-WH-XX	3 x 1 W	230V	₹ 6150
LF15-003-045-WW-XX	3 x 1 W	230V	₹ 6150
LF15-003-045-CC-XX*	3 x 1 W	12/24V	₹ 6350
LG70-004	RGB Controll	er 110-220V AC	₹36350

LF 15

\* Order RGB Controller LG70-004 separately



# KOLORS STEPLIGHT

LT 54

#### IP 65 integral LED steplight

LT54-002-XXX-RD-XX	2.2 W	230V	₹ 2550
LT54-002-XXX-GR-XX	2.2 W	230V	₹ 2550
LT54-002-XXX-BL-XX	2.2 W	230V	₹ 2550
LT54-002-XXX-AM-XX	2.2 W	230V	₹ 3900
LT54-002-XXX-WH-XX	2.2 W	230V	₹ 2550
LT54-002-XXX-WW-XX	2.2 W	230V	₹ 2550



### **KOLORS INGROUND LIGHT**

LI 10

IP 67 non-integral LED inground light

LI10-003-045-RD-XX*	3 x 1 W	12V	₹ 4650
LI10-003-045-GR-XX*	3 x 1 W	12V	₹ 4650
LI10-003-045-BL-XX*	3 x 1 W	12V	₹ 4650
LI10-003-045-AM-XX*	3 x 1 W	12V	₹ 4850
LI10-003-045-WH-XX*	3 x 1 W	12V	₹ 4650
LI10-003-045-WW-XX*	3 x 1 W	12V	₹ 4650
LG12-010	LED Transforr	mer 240V/12V AC	₹ 1050

\* Order transformer LG12-010 separately

**light to delight** light impacts people... influences their moods... .... and enhances productivity





Brightness Management adds new dimension to a workspace. It creates visually balanced lighting emphasizing on quality of light that brings life to space and space to life.... making people feel happy and cheerful.

80

vibrant, cheerful interiors | visual harmony | enhanced productivity

IIIIII

# MODERN WORKSPACES

Τ

1000

-

-

- ----

-

~

10.00

----

....

120.0

-





**SPACIO** 

**WVP 52** 

Recess mounted indirect-direct luminaire with High Efficiency Translucence [HET] technology, suitable for CFL(TC-L) lamps

WVP 52236	2 x 36 W CFL (TC-L)	₹ 4800
WVP 52236 SG	2 x 36 W CFL (TC-L)	₹ 4900
WVP 52236 SGW	2 x 36 W CFL (TC-L)	₹ 5250
WVP 52236 SGA	2 x 36 W CFL (TC-L)	₹ 5650



# **SPACIO**

**WVF 53** 

Recess mounted indirect-direct luminaire with High Efficiency Translucence [HET] technology, suitable for FTL(T5) lamps

WVF 53224 SGA	2 x 24 W FTL (T5)	₹ 5800
WVF 53314 SGW	3 x 14 W FTL (T5)	₹ 5600
WVF 53314 SGA	3 x 14 W FTL (T5)	₹ 6350



**WVF 53** 

Recess mounted indirect-direct luminaire with High Efficiency Translucence [HET] technology, suitable for FTL(T5) lamps

WVF 53414 SGW	4 x 14 W FTL (T5)	₹ 5800
WVF 53414 SGA	4 x 14 W FTL (T5)	₹ 6550



#### **SPACIO**

Recess mounted indirect-direct luminaire with High Efficiency Translucence [HET] technology, suitable for CFL(TC-L) lamps

WVP 52140 SGW	1 x 40 W CFL (TC-L)	₹ 5100
WVP 52140 SGA	1 x 40 W CFL (TC-L)	₹ 5650
WVP 52155 SGA	1 x 55 W CFL (TC-L)	₹ 5850



# **Enhanced Light Efficiency**

Special design features in Spacio – High Efficiency Translucence [HET] technology light refractor, housing with linear textured lines and unique lamp configurations combine to deliver high efficiency hence reducing Light Power Density to less than 0.8W/sq ft.



# **MODERN WORKSPACES**



**IDEOS** 

**WVP 78** 

Recess mounted direct-indirect downlight luminaire with Double Parabolic louvres and acrylic diffuser

WVP 78236	2 x 36 W CFL (TC-L)	₹	4500
WVP 78236 SG	2 x 36 W CFL (TC-L)	₹	4600
WVP 78236 SGW	2 x 36 W CFL (TC-L)	₹	4950



# **IDEOS WVP 78**

Recess mounted direct-indirect downlight luminaire with Double Parabolic louvres and acrylic diffuser

WVP 78236 SGA	2 x 36 W CFL (TC-L)	₹ 5350
WVP 78240 SGA	2 x 40 W CFL (TC-L)	₹ 5550
WVP 78255 SGA	2 x 55 W CFL (TC-L)	₹ 5750



**IDEOS** 

**WVF 78** 

Recess mounted direct-indirect downlight luminaire with Double Parabolic louvres and acrylic diffuser

WVF 78414 SGW	4 x 14 W FTL (T5)	₹	6000
WVF 78414 SGA	4 x 14 W FTL (T5)	₹	6750





# DID YOU KNOW

# **Volumetric Lighting**

Workspace lighting has a strong social and emotional significance. It affects health, mood and overall performance of people working there. Wipro Lighting's Brightness Management philosophy advocates visually balanced lighting that provides uniform light distribution in horizontal and vertical planes.



#### **IDEOS**

**WVF 79** 

Recess mounted direct-indirect downlight luminaire with Paralite P5 louvres and acrylic diffuser

WVF 79414 SGW	4 x 14 W FTL (T5)	₹	6050
WVF 79414 SGA	4 x 14 W FTL (T5)	₹	6800





#### PLATINUM

**WVP 74** 

#### Recess mounted direct-indirect downlight luminaire with Double Parabolic louvres

WVP 74236	2 x 36 W CFL (TC-L)	₹ 4100
WVP 74236 SG	2 x 36 W CFL (TC-L)	₹ 4200
WVP 74236 SGW	2 x 36 W CFL (TC-L)	₹ 4550
WVP 74236 SGA	2 x 36 W CFL (TC-L)	₹ 4950
WVP 74240 SGA	2 x 40 W CFL (TC-L)	₹ 5150



# **PLATINA**

**WVP 76** 

#### Recess mounted direct-indirect downlight luminaire with translucent acrylic diffuser

WVP 76236	2 x 36 W CFL (TC-L)	₹ 3650
WVP 76236 SG	2 x 36 W CFL (TC-L)	₹ 3750
WVP 76236 SGW	2 x 36 W CFL (TC-L)	₹ 4100
WVP 76236 SGA	2 x 36 W CFL (TC-L)	₹ 4500
WVP 76240 SGA	2 x 40 W CFL (TC-L)	₹ 4700



### SOFTLITE

WCP 63

#### Recess mounted indirect-direct downlight luminaire with square perforations

WCP 63236	2 x 36 W CFL (TC-L)	₹	3500
WCP 63236 SG	2 x 36 W CFL (TC-L)	₹	3600
WCP 63236 SGW	2 x 36 W CFL (TC-L)	₹	3950
WCP 63236 SGA	2 x 36 W CFL (TC-L)	₹	4350



### **PLATINUM**

WVP/F 74

Recess mounted direct - indirect downlight luminaire with Double Parabolic louvres

WVP 74255 SGA	2 x 55 W CFL (TC-L)	₹ 5350
WVF 74414 SGW	4 x 14 W FTL (T5)	₹ 5500
WVF 74414 SGA	4 x 14 W FTL (T5)	₹ 6250



#### **PLATINA**

WVP/F 76

Recess mounted direct-indirect downlight luminaire with translucent acrylic diffuser

WVP 76255 SGA	2 x 55 W CFL (TC-L)	₹	4900
WVF 76414 SGW	4 x 14 W FTL (T5)	₹	5200
WVF 76414 SGA	4 x 14 W FTL (T5)	₹	5950



# **MODERN WORKSPACES**



Softlite and Fusion are the first generation luminaires

complying to Brightness Management philosophy.

The success of these luminaires is well represented

through millions of square feet workspace interiors they



#### **FUSION**

WCP 64

Recess mounted direct-indirect downlight luminaire with Paralite P5 louvres

WCP 64236	2 x 36 W CFL (TC-L)	₹ 3700
WCP 64236 SG	2 x 36 W CFL (TC-L)	₹ 3800
WCP 64236 SGW	2 x 36 W CFL (TC-L)	₹ 4150
WCP 64236 SGA	2 x 36 W CFL (TC-L)	₹ 4550



#### 

	WCP/F 64		
Recess mounted dire Paralite P5 louvres	ct-indirect downlight luminaire w	ith	
WCP 64240 SGA	2 x 40 W CFL (TC-L)	₹	4750
WCP 64255 SGA	2 x 55 W CFL (TC-L)	₹	4950

4 x 14 W FTL (T5)



illuminate today.

**Softlite & Fusion** 

#### PRISTINE

WVP 56

The next generation recess mounted indirect-direct downlight luminaire with square perforations

WVP 56236	2 x 36 W CFL (TC-L)	₹ 3650
WVP 56236 SG	2 x 36 W CFL (TC-L)	₹ 3750
WVP 56236 SGW	2 x 36 W CFL (TC-L)	₹ 4100
WVP 56236 SGA	2 x 36 W CFL (TC-L)	₹ 4500



WCF 64414 SGW

### PRISTINE

**WVP 56** 

The next generation recess mounted indirect-direct downlight luminaire with square perforations

WVP 56240 SGA	2 x 40 W CFL (TC-L)	₹	4700
WVP 56255 SGA	2 x 55 W CFL (TC-L)	₹	4900

₹ 5100





ETERN

WVP 57

The next generation recess mounted direct-indirect downlight luminaire with Paralite P5 louvres

WVP 57236 SG	2 x 36 W CFL (TC-L)	₹	4050
WVP 57236 SGW	2 x 36 W CFL (TC-L)	₹	4350
WVP 57236 SGA	2 x 36 W CFL (TC-L)	₹	4750



### **ETERN**

WVP 57

The next generation recess mounted direct-indirect downlight luminaire with Paralite P5 louvres

WVP 57240 SGA	2 x 40 W CFL (TC-L)	₹	4950
WVP 57255 SGA	2 x 55W CFL (TC-L)	₹	5150



LINEOS

GCF 31

Recess mounted linear contour light with FTL(T5) lamps

GCF 31128 SGW	1 x 28 W FTL (T5)	length – 1195 mm	₹ 4800
GCF 31228 SGW	2 x 28 W FTL (T5)	length – 2290 mm	₹ 9600
GCF 31154 SGA	1 x 54 W FTL (T5)	length – 1195 mm	₹ 5600
GCF 31254 SGA	2 x 54 W FTL (T5)	length – 2290 mm	₹ 11200



LINEOS

GCF 32

# Surface/ Suspension mounted linear contour light with FTL(T5) lamps

GCF 32128 SGW	1 x 28 W FTL (T5)	length – 1180 mm	₹ 6000
GCF 32228 SGW	2 x 28 W FTL (T5)	length – 2275 mm	₹ 11100
GCF 32154 SGA	1 x 54 W FTL (T5)	length – 1180 mm	₹ 6700
GCF 32254 SGA	2 x 54 W FTL (T5)	length – 2275 mm	₹ 12700

Please order suspension separately





# **MODERN WORKSPACES**



#### **SUSPENSION – LINEOS**

#### WVX 86

#### A set of 2 point 'QUICK' install suspension system for Lineos

WVX 861 suitable for RCC ceiling	₹ 650
WVX 862 suitable for Armstrong Prelude 24 mm ceiling	₹ 650
WVX 863 suitable for Armstrong Silhouette 15 mm ceiling	₹ 650
Special transparent power cable for Lineos	
WVX 825 3 core transparent cable	₹ 125
WVX 826 2 core transparent cable	₹ 100



## FLOAT

WVF 82

#### Pendant mounted indirect luminaire

WVF 82436 SGW	4 x 36 W FTL (T8)	length - 2510 mm	₹ 13600
WVF 82436 SGA	4 x 36 W FTL (T8)	length - 2510 mm	₹ 14700
WVF 82428 SGW	4 x 28 W FTL (T5)	length - 2395 mm	₹ 13700
WVF 82428 SGA	4 x 28 W FTL (T5)	length - 2395 mm	₹ 14800
WVF 82454 SGA	4 x 54 W FTL (T5)	length - 2395 mm	₹ 15900
Prices include connecting brackets. Please order suspension system separately			





WVF 83

# Indirect direct pendant mounted luminaire with Double Parabolic louvres

WVF 83228 SGW	2 x 28 W FTL (T5)	length – 1260 mm	₹	6850
WVF 83228 SGA	2 x 28 W FTL (T5)	length – 1260 mm	₹	7250
WVF 83254 SGA	2 x 54 W FTL (T5)	length – 1260 mm	₹	8050

Please order suspension system and power cable separately



#### FLOAT

WVF 82

#### Pendant mounted indirect luminaire

WVF 82236 SGW	2 x 36 W FTL (T8)	length – 1269 mm	₹	6500
WVF 82236 SGA	2 x 36 W FTL (T8)	length – 1269 mm	₹	6900
WVF 82228 SGW	2 x 28 W FTL (T5)	length – 1204 mm	₹	6600
WVF 82228 SGA	2 x 28 W FTL (T5)	length – 1204 mm	₹	7000
WVF 82254 SGA	2 x 54 W FTL (T5)	length – 1204 mm	₹	7800
Prices include connecting brackets. Please order suspension system separately				



#### SUSPENSION - FLOAT

WVX 82

#### A set of 2 point 'QUICK' install suspension system for FLOAT

WVX 821	suitable for RCC ceiling	₹ 700
WVX 822	suitable for Armstrong Prelude 24 mm ceiling	₹ 750
WVX 823	suitable for Armstrong Silhouette 15 mm ceiling	₹ 750
Special tran	nsparent power cable for FLOAT	
WVX 825	3 core transparent cable	₹ 125
WVX 826	2 core transparent cable	₹ 100



#### **AEROS-DP**

WVF 83

# Indirect direct pendant mounted luminaire with Double Parabolic louvres

WVF 83428 SGW	4 x 28 W FTL (T5)	length-2450 mm	₹ 14500
WVF 83428 SGA	4 x 28 W FTL (T5)	length-2450 mm	₹ 15600
WVF 83454 SGA	4 x 54 W FTL (T5)	length-2450 mm	₹ 16700

Please order suspension system and power cable separately





### **AEROS-MPL**

WVF 84

# Indirect direct pendant mounted luminaire with Micro Prismatic diffuser

WVF 84228 SGW	2 x 28 W FTL (T5)	length – 1260 mm	₹	7800
WVF 84228 SGA	2 x 28 W FTL (T5)	length – 1260 mm	₹	8300
WVF 84254 SGA	2 x 54 W FTL (T5)	length – 1260 mm	₹	8700

Please order suspension system and power cable separately



SUSPENSION – AEROS

₹ 100

WVX 83

A set of 2 point 'QUICK' install suspension system for Aeros -	MPL	and DP
WVX 831 suitable for RCC ceiling	₹	700
WVX 832 suitable for Armstrong Prelude 24 mm ceiling	₹	750
WVX 833 suitable for Armstrong Silhouette 15 mm ceiling	₹	750
Special transparent power cable for Aeros - MPL and D	Р	
WVX 825 3 core transparent cable	₹	125



WVX 826



2 core transparent cable

WVF 22

# Next generation recess mounted luminaire, suitable for FTL (T5) lamps

WVF 22228 SGW	2 x 28 W FTL (T5)	₹	5300
WVF 22228 SGA	2 x 28 W FTL (T5)	₹	5700



### **AEROS-MPL**

WVF 84

Indirect direct pendant mounted luminaire with Micro Prismatic diffuser

WVF 84428 SGW	4 x 28 W FTL (T5)	length – 2450 mm	₹ 15800
WVF 84428 SGA	4 x 28 W FTL (T5 )	length – 2450 mm	₹ 16900
WVF 84454 SGA	4 x 54 W FTL (T5)	length – 2450 mm	₹ 18400

Please order suspension system and power cable separately



NT5

WVF 22

Next generation recess mounted luminaire, suitable for FTL (T5) lamps

WVF 22414 SGW	4 x 14 W FTL (T5)	₹ 6200
WVF 22414 SGA	4 x 14 W FTL (T5)	₹ 6950



# **MODERN WORKSPACES**



## STELLAR

WVF 20

Recess mounted special geometric mirror optic luminaire suitable for FTL (T8) lamps

WVF 20418	4 x 18 W FTL (T8)	₹	4300
WVF 20418 SGW	4 x 18 W FTL (T8)	₹	5600



### **STELLAR**

WVP/F 20

Recess mounted special geometric mirror optic luminaire suitable for CFL(TC-L) and FTL(T5) lamps

WVP 20336 SGW	3 x 36 W CFL (TC-L)	₹ 5600
WVF 20314 SGW	3 x 14 W FTL (T5)	₹ 5400
WVF 20314 SGA	3 x 14 W FTL (T5)	₹ 6150



STELLAR

WVF 20

Recess mounted special geometric mirror optic luminaire suitable for FTL (T5) lamps

WVF 20414 SGW	4 x 14 W FTL (T5)	₹	5800
WVF 20414 SGA	4 x 14 W FTL (T5)	₹	6550





CRESCENT

WVP 24

Recess mounted mirror optic luminaire with Paralite P5 louvres

WVP 24236 SG	2 x 36 W CFL (TC-L)	₹ 4650
WVP 24236 SGW	2 x 36 W CFL (TC-L)	₹ 5000
WVP 24236 SGA	2 x 36 W CFL (TC-L)	₹ 5400



# CRESCENT

WVP 24

Recess mounted mirror optic luminaire with Paralite P5 louvres

WVP 24336 SG	3 x 36 W CFL (TC-L)	₹ 5900
WVP 24336 SGW	3 x 36 W CFL (TC-L)	₹ 6500





CRESCENT

**WVP 25** 

Recess mounted mirror optic luminaire with Paralite P5 louvres

WVP 25136 SGW	1 x 36 W CFL (TC-L)	₹ 3250
WVP 25236 SG	2 x 36 W CFL (TC-L)	₹ 3350
WVP 25236 SGW	2 x 36 W CFL (TC-L)	₹ 3700



### CRESCENT

Surface mounted mirror optic luminaire with Paralite P5 louvres

WVP 44236 SG	2 x 36 W CFL (TC-L)	₹ 5000
WVP 44236 SGW	2 x 36 W CFL (TC-L)	₹ 5350



CRESCENT

WVP 45

Surface mounted mirror optic luminaire with Paralite P5 louvres

WVP 45136 SG	1 x 36 W CFL (TC-L)	₹ 3200
WVP 45136 SGW	1 x 36 W CFL (TC-L)	₹ 3550



#### WCP 17 SERIES

WCP 17

Recess mounted mirror optic luminaire with Paralite P5 louvres

WCP 17236 SG	2 x 36 W CFL (TC-L)	₹ 4450
WCP 17236 SGW	2 x 36 W CFL (TC-L)	₹ 4800
WCP 17336 SG	3 x 36 W CFL (TC-L)	₹ 5700
WCP 17336 SGW	3 x 36 W CFL (TC-L)	₹ 6300



WCP 17 SERIES

WCP 17

Recess mounted mirror optic luminaire with Paralite P5 louvres

WCP 17236 SGR 2 x 36 W CFL (TC-L) ₹ 3350



### MATRIX

WCF/P 93

Recess mounted mirror optic luminaire with matt finish ribbed aluminium louvres, suitable for FTL (T8) and CFL (TC-L) lamps

WCF 93418	4 x 18 W FTL (T8)	₹ 3650
WCF 93418 SGW	4 x 18 W FTL (T8)	₹ 4400
WCP 93336	3 x 36 W CFL (TC-L)	₹ 4100
WCP 93336 SGW	3 x 36 W CFL (TC-L)	₹ 5000

# **MODERN WORKSPACES**



#### MATRIX

WCF 93

Recess mounted mirror optic luminaire with matt finish ribbed aluminium louvres, suitable for FTL (T8) lamps

WCF 93236	2 x 36 W FTL (T8)	₹	3600
WCF 93236 SGW	2 x 36 W FTL (T8)	₹	4050



### MATRIX

WCF/P 97

Recess mounted mirror optic luminaire with double parabolic louvres, suitable for FTL (T8) and CFL (TC-L) lamps

WCF 97418	4 x 18 W FTL (T8)	₹ 3950
WCF 97418 SGW	4 x 18 W FTL (T8)	₹ 4700
WCP 97336	3 x 36 W CFL (TC-L)	₹ 4400
WCP 97336 SGW	3 x 36 W CFL (TC-L)	₹ 5300



MATRIX

WCF 97

Recess mounted mirror optic luminaire with double parabolic louvres, suitable for FTL (T8) lamps

WCF 97236	2 x 36 W FTL (T8)	₹	3800
WCF 97236 SGW	2 x 36 W FTL (T8)	₹	4250



### WCF 74 SERIES

WCF 74

Recess mounted mirror optic luminaire with chrome plated ABS louvres, suitable for FTL (T8) lamps

WCF 74236	2 x 36 W FTL (T8)	₹	4500
WCF 74236 SGW	2 x 36 W FTL (T8)	₹	4950



CREST

WVF 58

Recess/ Surface mounted luminaire with unique dual finish louvre system, suitable for FTL (T5) lamps

WVF 58128 SG	1 x 28 W FTL (T5)	₹ 2700
WVF 58128 SGW	1 x 28 W FTL (T5)	₹ 3000
WVF 58228 SG	2 x 28 W FTL (T5)	₹ 3150
WVF 58228 SGW	2 x 28 W FTL (T5)	₹ 3400



### CREST

WVF 58

Recess/ Surface mounted luminaire with unique dual finish louvre system, suitable for FTL (T8) lamps

WVF 58136	1 x 36 W FTL (T8)	₹ 2350
WVF 58136 SGW	1 x 36 W FTL (T8)	₹ 2850
WVF 58236	2 x 36 W FTL (T8)	₹ 2950
WVF 58236 SGW	2 x 36 W FTL (T8)	₹ 3400





CREST

WVF 48

Surface mounted luminaire with unique dual finish louvre system, suitable for FTL (T5) lamps

WVF 48228 SG	2 x 28 W FTL (T5)	₹	3250
WVF 48228 SGW	2 x 28 W FTL (T5)	₹	3500



WCF 81 SERIES

Surface/Recess mounted mirror optic luminaire with matt finish ribbed aluminium louvres, suitable for FTL (T8) lamps

WCF 81

WCF 81236	2 x 36 W FTL (T8)	₹ 2800
WCF 81236 SG	2 x 36 W FTL (T8)	₹ 2900
WCF 81236 SGW	2 x 36 W FTL (T8)	₹ 3250



# WCF 82 SERIES

WCF 82

Surface mounted mirror optic luminaire with matt finish ribbed aluminium louvres, suitable for FTL (T8) lamps

WCF 82136	1 x 36 W FTL (T8)	₹	2100
WCF 82136 SGW	1 x 36 W FTL (T8)	₹	2550



#### WCF 82 SERIES

WCF 82

Surface mounted mirror optic luminaire with matt finish ribbed aluminium louvres, suitable for FTL (T8) lamps

WCF 82236	2 x 36 W FTL (T8)	₹ 3100
WCF 82236 SG	2 x 36 W FTL (T8)	₹ 3200
WCF 82236 SGW	2 x 36 W FTL (T8)	₹ 3550





### **WVF 40 SERIES**

WVF 40

Surface mounted mirror optic luminaire with X-mas matt finish louvres suitable for FTL (T8) lamps

WVF 40136	1 x 36 W FTL (T8)	₹ 2700
WVF 40136 SG	1 x 36 W FTL (T8)	₹ 2800
WVF 40136 SGW	1 x 36 W FTL (T8)	₹ 3150
WVF 40236	2 x 36 W FTL (T8)	₹ 3150
WVF 40236 SG	2 x 36 W FTL (T8)	₹ 3250
WVF 40236 SGW	2 x 36 W FTL (T8)	₹ 3600

effective from 1<sup>st</sup> June 2012

# **MODERN WORKSPACES**



#### WVF 41 SERIES

WVF 41

Surface mounted mirror optic luminaire with double parabolic louvres suitable for FTL (T8) and CFL (TC-L) lamps

WVF 41136	1 x 36 W FTL (T8)	₹ 2800
WVF 41136 SG	1 x 36 W FTL (T8)	₹ 2900
WVF 41136 SGW	1 x 36 W FTL (T8)	₹ 3250
WVF 41236	2 x 36 W FTL (T8)	₹ 3300
WVF 41236 SG	2 x 36 W FTL (T8)	₹ 3400
WVF 41236 SGW	2 x 36 W FTL (T8)	₹ 3750



### **WVP 41 SERIES**

WVP 41

Surface mounted mirror optic luminaire with double parabolic louvres suitable for FTL (T8) and CFL (TC-L) lamps

WVP 41236	2 x 36 W CFL (TC-L)	₹ 2800
WVP 41236 SG	2 x 36 W CFL (TC-L)	₹ 2900
WVP 41236 SGW	2 x 36 W CFL (TC-L)	₹ 3250



# WCF 50 SERIES

WCF 50

Decorative luminaire with clear acrylic cover suitable for FTL (T8) lamps

WCF 50140	1 x 36/40 W FTL (T8)	₹ 1950
WCF 50140 SG	1 x 36/40 W FTL (T8)	₹ 2050
WCF 50140 SGW	1 x 36/40 W FTL (T8)	₹ 2450



### WCF 50 SERIES

	WCF 50		
Decorative luminaire with clear acrylic cover suitable for FTL (T8) lamps			
WCF 50240	2 x 36/40 W FTL (T8)	₹	2700
WCF 50240 SG	2 x 36/40 W FTL (T8)	₹	2800
WCF 50240 SGW	2 x 36/40 W FTL (T8)	₹	3150



# WCF 51 SERIES

WCF 51

# Decorative luminaire with opal acrylic cover suitable for FTL (T8) lamps

WCF 51140	1 x 36/40 W FTL (T8)	₹ 1950
WCF 51140 SG	1 x 36/40 W FTL (T8)	₹ 2050
WCF 51140 SGW	1 x 36/40 W FTL (T8)	₹ 2450



### WCF 51 SERIES

WCF 51

# Decorative luminaire with opal acrylic cover suitable for FTL (T8) lamps

WCF 51240	2 x 36/40 W FTL (T8)	₹ 2700
WCF 51240 SG	2 x 36/40 W FTL (T8)	₹ 2800
WCF 51240 SGW	2 x 36/40 W FTL (T8)	₹ 3300



# Lighting solutions for Healthcare facilities





# **COMFORT**

**WVF 90** 

WVF 90118	1 x 18 W FTL (T8)	₹	4450
	1 x 36 W CFL (TC-L)		
	1 x 10 W Coated GLS		



#### **COMFORT**

WVF 95

Wall mounted personal bedlight with wired remote

WVF 95118	1 x 18 W FTL (T8)	₹ 4700
	1 x 36 W CFL (TC-L)	
	1 x 10 W Coated GLS	



#### **SUNSHINE**

WVF 93

Wall mounted personal bedlight with 4 lighting modes

WVF 93214 SGW	2 x 14 W FTL(T5)	₹ 6700
WVF 93228 SGW	2 x 28 W FTL(T5)	₹ 8350



# **SUNSHINE**

WVF 94

Wall mounted personal bedlight with 4 lighting modes and wired remote

WVF 94214 SGW	2 x 14 W FTL(T5)	₹	7150
WVF 94228 SGW	2 x 28 W FTL(T5)	₹	8650

Light is an inherent part of every architecture. It also forms an important element in creating high performance and eco-sustainable spaces.

# light to go green






ADDRESS OF THE OWNER

Thinking Green is more of a self commitment. It reflects in every choice you make... every decision you take.... and every change you initiate.

energy optimization | enhanced comfort | eco sustainable

# LIGHTING CONTROLS





#### eSense

COP 10/11/12

High performance, Non regulating PIR Occupancy Sensor

COP 10006	Occupancy Sensor	₹	4000
COP 11010	Programmable Occupancy Sensor	₹	4600
COP 12010	Programmable Occupancy Sensor with Ingress protection IP55	₹	6600



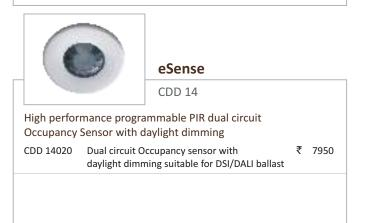
eSense

CDA 13

High performance programmable PIR Occupancy Sensor with daylight dimming

CDA 13010

Occupancy sensor with daylight dimming ₹ 6550 suitable for 1-10V analogue ballast





eSense

COM 20/ CDA 21/ CDD 22

#### High performance Microwave Occupancy and Daylight dimming Sensors

COM 20010	Occupancy Sensor	₹ 10800
CDA 21010	Occupancy Sensor with Daylight dimming suitable for 1-10 V analogue ballast	₹ 12550
CDD 22020	Dual circuit Occupancy Sensor with daylight dimming suitable for DSI/DALI ballast	₹ 14350



### eSense

		COM 23/ CDA 24/ CDD 2	25	
High perform dimming Ser		wave Occupancy and Daylight		
COM 23010	Occupancy s	sensor	₹	9050
CDA 24010		Sensor with Daylight dimming 1-10 V analogue ballast	₹	10100
CDD 25020		Occupancy Sensor with daylight itable for DSI/DALI ballast	₹	11850



₹ 4450



#### eSense

CLD 15

High performance programmable Light Sensor with daylight dimming

CLD 15020 Regulating Sensor with daylight dimming ₹ 7150 suitable for DSI/DALI ballast



#### eSense

COP 16

High performance, Non regulating Wall mounted PIR Occupancy Sensor

COP 16006 Occupancy Sensor

or



# TIME SWITCHES

CTX 17/18

**Time Switches** 

CTX 17010	Time Switch	₹ 3100
CTX 18010	Time Switch with touch button	₹ 3400





# **COMMERCIAL INTERIORS**



10

All luminaire prices are without lamps





DOT

GCP 23

Recess mounted CFL downlighter with satin finish reflector

GCP 23118	1 x 18 W CFL (TC-D)	₹ 900
GCP 23118 SG	1 x 18 W CFL (TC-DE)	₹ 1050
GCP 23218	2 x 18 W CFL (TC-D)	₹ 1050
GCP 23218 SG	2 x 18 W CFL (TC-DE)	₹ 1400



**CUBIX 10** 

GCP 10

Recess mounted square downlighter with satin finish reflector

GCP 10113	1 x 13 W CFL (TC-D)	₹ 1400
GCP 10118	1 x 18 W CFL (TC-D)	₹ 1400
GCP 10213	2 x 13 W CFL (TC-D)	₹ 1600
GCP 10218	2 x 18 W CFL (TC-D)	₹ 1600



# CUBIX 10

GCP 10

Recess mounted square downlighter with satin finish reflector

GCP 10118 SG	1 x 18 W CFL (TC-DE)	₹ 1550
GCP 10118 SGW	1 x 18 W CFL (TC-DE)	₹ 2000
GCP 10218 SG	2 x 18 W CFL (TC-DE)	₹ 1900
GCP 10218 SGW	2 x 18 W CFL (TC-DE)	₹ 2300



### CUBIX 15

GCP 15

# Recess mounted low depth square downlighter with satin finish reflector and frosted diffuser

GCP 15118 SG	1 x 18 W CFL (TC-DE)	₹ 1600
GCP 15118 SGW	1 x 18 W CFL (TC-DE)	₹ 2050
GCP 15218 SG	2 x 18 W CFL (TC-DE)	₹ 1850
GCP 15218 SGW	2 x 18 W CFL (TC-DE)	₹ 2300



#### **CUBIX 15**

GCP 15

Recess mounted low depth square downlighter with satin finish reflector and frosted diffuser

GCP 15113	1 x 13 W CFL (TC-D)	₹ 1450
GCP 15118	1 x 18 W CFL (TC-D)	₹ 1450
GCP 15213	2 x 13 W CFL (TC-D)	₹ 1700
GCP 15218	2 x 18 W CFL (TC-D)	₹ 1700



### **CUBIX 16**

GCP 16

Recess mounted low depth square downlighter with satin finish reflector and ribbed diffuser

GCP 16113/118	1 x 13/18 W CFL (TC-D)	₹ 1450
GCP 16118 SGW	1 x 18 W CFL (TC-DE)	₹ 2050
GCP 16213/218	2 x 13/18 W CFL (TC-D)	₹ 1750
GCP 16218 SGW	2 x 18 W CFL (TC-DE)	₹ 2350

# **COMMERCIAL INTERIORS**



#### **VENUS**

WCP 27

#### Recess mounted low depth downlighter with frosted diffuser

WCP 27113/118	1 x 13/18 W CFL (TC-D)	₹ 1200
WCP 27118 SG	1 x 18 W CFL (TC-DE)	₹ 1350
WCP 27118 SGW	1 x 18 W CFL (TC-DE)	₹ 1800
WCP 27213/218	2 x 13/18 W CFL (TC-D)	₹ 1450
WCP 27218 SG	2 x 18 W CFL (TC-DE)	₹ 1600
WCP 27218 SGW	2 x 18 W CFL (TC-DE)	₹ 2050



# WCP 32 SERIES

WCP 32

# Recess mounted downlight luminaire with specular finish reflector

WCP 32113/118	1 x 13/18 W CFL (TC-D)	₹ 950
WCP 32118 SG	1 x 18 W CFL (TC-DE)	₹ 1100
WCP 32118 SGW	1 x 18 W CFL (TC-DE)	₹ 1550
WCP 32213/218	2 x 13/18 W CFL (TC-D)	₹ 1200
WCP 32218 SG	2 x 18 W CFL (TC-DE)	₹ 1350
WCP 32218 SGW	2 x 18 W CFL (TC-DE)	₹ 1800





### VENUS

### WCP 28

#### Recess mounted low depth downlighter with fresnel lens

WCP 28113/118	1 x 13/18 W CFL (TC-D)	₹ 1100
WCP 28118 SG	1 x 18 W CFL (TC-DE)	₹ 1250
WCP 28118 SGW	1 x 18 W CFL (TC-DE)	₹ 1700
WCP 28213/218	2 x 13/18 W CFL (TC-D)	₹ 1350
WCP 28218 SG	2 x 18 W CFL (TC-DE)	₹ 1500
WCP 28218 SGW	2 x 18 W CFL (TC-DE)	₹ 1950



### WCP 34 SERIES

WCP 34

#### Recess mounted CFL downlighter with fresnel lens

WCP 34113/118	1 x 13/18 W CFL (TC-D)	₹ 1200
WCP 34118 SG	1 x 18 W CFL (TC-DE)	₹ 1350
WCP 34118 SGW	1 x 18 W CFL (TC-DE)	₹ 1800
WCP 34213/218	2 x 13/18 W CFL (TC-D)	₹ 1450
WCP 34218 SG	2 x 18 W CFL (TC-DE)	₹ 1600
WCP 34218 SGW	2 x 18 W CFL (TC-DE)	₹ 2050



# WCP 36 SERIES

WCP 36

#### Recess mounted CFL downlighter with frosted glass

WCP 36113/118	1 x 13/18 W CFL (TC-D)	₹ 1400
WCP 36118 SG	1 x 18 W CFL (TC-DE)	₹ 1550
WCP 36118 SGW	1 x 18 W CFL (TC-DE)	₹ 2000
WCP 36213/218	2 x 13/18 W CFL (TC-D)	₹ 1600
WCP 36218 SG	2 x 18 W CFL (TC-DE)	₹ 1750
WCP 36218 SGW	2 x 18 W CFL (TC-DE)	₹ 2200

All luminaire prices are without lamps





### WCP 37 SERIES

WCP 37

Recess mounted downlight luminaire with satin finish reflector and separate control gear box

WCP 37226	2 x 26 W CFL (TC-D)	₹ 1850
WCP 37226 SGW	2 x 26 W CFL (TC-DE)	₹ 2550



### WCP 39 SERIES

WCP 39

Recess mounted downlight with cross louvres

WCP 39213/218	2 x 13/18 W CFL (TC-D)	₹ 1750
WCP 39218 SG	2 x 18 W CFL (TC-DE)	₹ 1900
WCP 39218 SGW	2 x 18 W CFL (TC-DE)	₹ 2350



## WCP 42 SERIES

WCP 42

#### Recess mounted downlight with satin finish reflector

WCP 42113/118	1 x 13/18 W CFL (TC-D)	₹ 950
WCP 42118 SG	1 x 18 W CFL (TC-DE)	₹ 1100
WCP 42118 SGW	1 x 18 W CFL (TC-DE)	₹ 1550
WCP 42213/218	2 x 13/18 W CFL (TC-D)	₹ 1200
WCP 42218 SG	2 x 18 W CFL (TC-DE)	₹ 1250
WCP 42218 SGW	2 x 18 W CFL (TC-DE)	₹ 1800



### WCP 23 SERIES

WCP 23

#### Recess mounted CFL downlighter – vertical lamp position

WCP 23113/118	1 x 13/18 W CFL (TC-D)	₹ 800	
WCP 23118 SG	1 x 18 W CFL (TC-DE)	₹ 950	
WCP 23118 SGW	1 x 18 W CFL (TC-DE)	₹ 1400	
WCP 23113/118 MF	1 x 13/18 W CFL (TC-D)	₹ 800	
WCP 23118 MF SG	1 x 18 W CFL (TC-DE)	₹ 950	
WCP 23118 MF SGW	1 x 18 W CFL (TC-DE)	₹ 1400	
*MF suffix stands for Matt Finish Reflector			



### WCG 22 SERIES

WCG/P 22

Recess mounted GLS/CFL downlighter

WCG 22060	1 x 60 W GLS	₹ 400
WCP 22110	1 x 10 W CFL (TC-D)	₹ 750
WCP 22110 MF	1 x 10 W CFL (TC-D)	₹ 750

\*MF suffix stands for Matt Finish Reflector



#### **SLIM**

GCF 30

#### Recess mounted wall washer suitable for FTL (T5) lamps

GCF 30128 SG	1 x 28 W FTL (T5)	₹ 2250
GCF 30128 SGW	1 x 28 W FTL (T5)	₹ 2650
GCF 30154 SGA	1 x 54 W FTL (T5)	₹ 3350

## **COMMERCIAL INTERIORS**



**WVP 50** 

WVP 50

#### Recess mounted low glare mirror optic luminaire

WVP 50211	2 x 11 W CFL (TC-S)	₹ 1150



### **WVP 41 SERIES**

Surface mounted low glare mirror optic luminaire

WVP 41218 2 x 18 W CFL (TC-L) ₹ 1	350
	450

WVP 41



СОМРАСТ

WCQ 21

#### Recess mounted dichroic halogen downlighter

WCQ 21150*	1 x 12V/50 W (Dichroic)	₹	250
WBX 1350	Transformer	₹	500
*Please order transformer s	enarately		



#### **EYEBALL**

WCQ 22

#### Recess mounted dichroic halogen downlighter

WCQ 22150*	1 x 12V/ 50 W (Dichroic)	₹	400
WBX 1350	Transformer	₹	500
*Please order transformer	separately		



## WCH 50 SERIES

WCH 50

#### Recess mounted metal halide (MHL) downlighter

WCH 50070*	1 x 70 W MHL (HIT-DE)	₹ 1350	
WCH 50150*	1 x 150 W MHL (HIT-DE)	₹ 1350	
WGH 14070	Control Gear Box suitable for 1 x 70 W MHL	₹ 2050	
WGH 14150	Control Gear Box suitable for 1 x 150 W MHL	₹ 2700	
*Please order Control gear box (WGH 14070/WGH 14150) separately			



### **KOMPASS UNO**

	GCH 3	351			
d metal h	alide dov	vnligl	nter	- single he	ad
		<i></i>			

GCH 351*	1 x 35 W/ 70 W lamp (HIT- CE) - G12 base	₹ 1750
WGH 14035 T	Control Gear Box suitable for	
	1 x 35 W (HIT- CE) lamp	₹ 2100
WGH 14070 T	Control Gear Box suitable for	
	1 x 70 W (HIT- CE) lamp	₹ 2250
*Please order Contro	Gear Box separately	

All luminaire prices are without lamps





### **KOMPASS DUO**

GCH 352

#### Recess mounted metal halide downlighter - twin head

GCH 352*	2 x 35 W /70W lamp (HIT-CE)- G12 base	₹ 3050
WGH 14035 T	Control Gear Box suitable for 1 x 35 W (HIT-CE) lamp	₹ 2100
WGH 14070 T	Control Gear Box suitable for 1 x 70 W (HIT-CE) lamp	₹ 2250
*Please order two n	os of Control Gear Box ( WGH 14035T / WGH 14070T ) separately	



#### **AVIO**

GTH 40

#### Track mounted projector with wide beam reflector

GTH 40035W	1 x 35 W CDMT (G-12)	₹ 8900
GTH 40070W	1 x 70 W CDMT (G-12)	₹ 8900
GTH 40035B	1 x 35 W CDMT (G-12)	₹ 8900
GTH 40070B	1 x 70 W CDMT (G-12)	₹ 8900

Suffix W stands for white color and suffix B stands for black color



Δ\/Ι	0
	$\mathbf{U}$

GCH 42

#### Surface mounted projector with wide beam reflector

GCH 42035W	1 x 35 W CDMT (G-12)	₹ 8750	
GCH 42070W	1 x 70 W CDMT (G-12)	₹ 8750	
GCH 42035B	1 x 35 W CDMT (G-12)	₹ 8750	
GCH 42070B	1 x 70 W CDMT (G-12)	₹ 8750	
Suffix W stands for white color and suffix B stands for black color			



#### WCH 55 SERIES

WCH 55

Recess mounted metal halide (MHL) downlighter		
WCH 55035*	1 x 35 W (HIT-CE) - G12 base	₹ 3300
WCH 55070*	1 x 70 W (HIT-CE) - G12 base	₹ 3300
WGH 14035 T	Control Gear Box suitable for 1 x 35 W (HIT- CE) lamp	₹ 2100
WGH 14070 T	Control Gear Box suitable for 1 x 70 W (HIT- CE) lamp	₹ 2250

\*Please order Control gear box ( WGH 14035/WGH 14070 separately



AVIO

GTH 41

#### Track mounted projector with narrow beam reflector

GTH 41035W	1 x 35 W CDMT (G-12)	₹ 8900
GTH 41070W	1 x 70 W CDMT (G-12)	₹ 8900
GTH 41035B	1 x 35 W CDMT (G-12)	₹ 8900
GTH 41070B	1 x 70 W CDMT (G-12)	₹ 8900

Suffix W stands for white color and suffix B stands for black color



#### **AVIO**

GCH 43

#### Surface mounted projector with narrow beam reflector

GCH 43035W	1 x 35 W CDMT (G-12)	₹ 8750	
GCH 43070W	1 x 70 W CDMT (G-12)	₹ 8750	
GCH 43035B	1 x 35 W CDMT (G-12)	₹ 8750	
GCH 43070B	1 x 70 W CDMT (G-12)	₹ 8750	
Suffix W stands for white color and suffix B stands for black color			

## **COMMERCIAL INTERIORS**



#### RHYTHM

GRP 90

#### Pendant mounted luminaire with acrylic (PMMA) prismatic diffuser

GRP 90218	2 x 18 W CFL (TC-D)	₹ 5900
GRP 90218 SGW	2 x 18 W CFL (TC-DE)	₹ 6500
GRP 90226	2 x 26 W CFL (TC-D)	₹ 6100
GRP 90226 SGW	2 x 26 W CFL (TC-DE)	₹ 6450
GRP 90142 SGA	1 x 42 W CFL (TC-TE)	₹ 7250
GRH 90070	1 x 70 W MHL (E27)	₹ 7000



### **TRACK – 3 CIRCUIT**

XTS 4100	surface mounted track – 1m	₹ 2200
XTS 4200	surface mounted track – 2m	₹ 4300
XTSF 4100	recess mounted track – 1m	₹ 3000
XTSF 4200	recess mounted track - 2m	₹ 5900

Suffix -2 for black color and -3 for white color (e.g. XTS4100-3 is a white color 1m surface mounted track)



### **TRACK ACCESSORIES**

XTS 11	Power Feed - For powering track	₹ 1500
XTS 21	Straight Connector - For connecting two track	₹ 950
XTS 41	End cap - For covering end of the track	₹ 250
SKB 110	Suspension - 1m (Contains only 1 suspension)	₹ 275
SKB 120	Suspension - 2m (Contains only 1 suspension)	₹ 325

Suffix -2 for black color and -3 for white color (e.g. XTS11-3 is a white color power feed)



### RHYTHM

GRP 93

#### Pendant mounted luminaire with silverized spun aluminium diffuser

GRP 93218	2 x 18 W CFL (TC-D)	₹ 3800
GRP 93218 SGW	2 x 18 W CFL (TC-DE)	₹ 4450
GRP 93226	2 x 26 W CFL (TC-D)	₹ 4050
GRP 93226 SGW	2 x 26 W CFL (TC-DE)	₹ 4650
GRH 93070*	1 x 70 W MHL (E27)	₹ 4900

\* Also available with 70 W / 150 W HIT-CE (CDMT-G12) lamp with bottom enclosure



#### MODULE

HCF 85

Trunk mounted luminaire with symmetric distribution & with option for matt finish ribbed aluminium louvres

HCF 85228 W SGW	2 x 28 W FTL (T5)	₹ 2350
HCF 85254 W SGA	2 x 54 W FTL (T5)	₹ 3450

### **Module Trunk**

Trapezoid shaped robust construction with wiring harness, cover plate and standard 1m suspension

WCX 11770	Extruded aluminium trunk - 1.77m	₹ 2200
WCX 13540	Extruded aluminium trunk - 3.54m	₹ 4700
WCX 21770	CRCA trunk - 1.77m	₹ 1800
WCX 23540	CRCA trunk - 3.54m	₹ 3600

## **INDOOR DECORATIVE**





## PATTI

WDF 91

WDF	9140	1 x 36/40 W FTL (T8)	₹	600
WDF	9140 SG	1 x 36/40 W FTL (T8)	₹	900
WDF	9120	1 x 18/20 W FTL (T8)	₹	500
WDF	9128 SG	1 x 28 W FTL (T5)	₹	900
WDF	9114 SGW	1 x 14 W FTL (T5)	₹ :	1150





#### **CORAL**

WRF 80/81

#### Indoor decorative luminaire suitable for T5 and T8 lamps

WRF 80136 SG	1 x 36 W FTL (T8)	₹ 850
WRF 80128 SG	1 x 28 W FTL (T5)	₹ 900
WRF 81136 SG	1  x 36  W  FTL (T8) with serrated diffuser	₹1000
WRF 81128 SG	1 x 28 W FTL (T5) with serrated diffuser	₹1000



#### PEARL

**WRF 20** 

Indoor decorative luminaire with end caps and coloured rims suitable for T8 lamps

WRF 20120	1 x 20 W FTL (T8)	₹ 700
WRF 20140	1 x 40 W FTL (T8)	₹ 800
WRF 20140 SG	1 x 40 W FTL (T8)	₹ 1100

Suffix ZZRZ to Cat. no. for Red colour rims and ZZBZ to Cat. no. for Blue colour rims.



## PEARL

WRF/P 21

Indoor decorative luminaire with opal acrylic diffuser, end caps and coloured rims suitable for T8 and TC-S lamps

WRF 21118	1 x 18 W FTL (T8)	₹	850
WRF 21136	1 x 36 W FTL (T8)	₹	1050
WRF 21136 SG	1 x 36 W FTL (T8)	₹	1250
WRP 21111	1 x 11 W CFL (TC-S)	₹	600
6 ((; <b>77</b> 07 ) 6 ) ( <b>0</b> )			

## INDUSTRIES





INDINXT

WHF 31

Integral Midbay and Highbay luminaires with specially designed reflectors and unique heat management system

WHF 31428 SGW	4 x 28 W FTL (T5)open-wide beam	₹ 8000
WHF 31428 SGA	4 x 28 W FTL (T5)open-wide beam	₹ 8800
WHF 31454 SGA	4 x 54 W FTL (T5)open-wide beam	₹ 9200



INDINXT

WHF 33

Enclosed, integral midbay and highbay luminaires with specially designed reflectors and unique heat management system

L	WHF 33428 SGW	4 x 28 W FIL (15) enclosed-wide beam	K 9600
	WHF 33428 SGA	4 x 28 W FTL (T5) enclosed-wide beam	₹ 10400
	WHF 33454 SGA	4 x 54 W FTL (T5) enclosed-wide beam	₹ 10800



INDINXT

WHF 34

Enclosed, integral midbay and highbay luminaires with specially designed reflectors and unique heat management system

WHF 34428 SGW	4 x 28 W FTL (T5)enclosed-narrow beam	₹ 9600
WHF 34428 SGA	4 x 28 W FTL (T5)enclosed-narrow beam	₹ 10400
WHF 34454 SGA	4 x 54 W FTL (T5)enclosed-narrow beam	₹ 10800



### INDINXT

WHF 32

Integral Midbay and Highbay luminaires with specially designed reflectors and unique heat management system

WHF 32428 SGW	4 x 28 W FTL (T5) open-narrow beam	₹	8000
WHF 32428 SGA	4 x 28 W FTL (T5) open-narrow beam	₹	8800
WHF 32454 SGA	4 x 54 W FTL (T5) open-narrow beam	₹	9200



## Light more, Save more

T5 lamps in Indinxt highbay deliver 15% more luminous efficacy and 20% more energy savings compared to conventional HID luminaires.

## **INDUSTRIES**



#### INDIBAY

WHP 30

## Integral Midbay and Highbay range of luminaires with specially designed reflectors

WHP 30436 SGW	4 x 36 W CFL (TC-L) open version	₹	6000
WHP 30436 SGA	4 x 36 W CFL (TC-L) open version	₹	7300
WHP 30440 SGA	4 x 40 W CFL (TC-L) open version	₹	7700
WHP 30455 SGA	4 x 55 W CFL (TC-L) open version	₹	8200



#### **INDIBAY**

WHF 30

## Integral Midbay and Highbay range of luminaires with specially designed reflectors

WHF 30428 SGW	4 x 28 W FTL (T5) open version	₹ 7450
WHF 30428 SGA	4 x 28 W FTL (T5) open version	₹ 8550
WHF 30454 SGA	4 x 54 W FTL (T5) open version	₹ 8800



INDIBAY

WHF 30

## Integral Midbay and Highbay range of luminaires with specially designed reflectors

WHF 30628 SGW	6 x 28 W FTL (T5) open version	₹ 10000
WHF 30628 SGA	6 x 28 W FTL (T5) open version	₹ 10900
WHF 30654 SGA	6 x 54 W FTL (T5) open version	₹ 12300



WIF 90128 SG	1 x 28 W FTL (T5)	₹ 1150
WIF 90228 SG	2 x 28 W FTL (T5)	₹ 1500
WIF 90136 SG	1 x 36 W FTL (T8)	₹ 1000
WIF 90236 SG	2 x 36 W FTL (T8)	₹ 1500



All luminaire prices are without lamps

2
112



Compact energy saving channel with bi-directional reflector

suitable for FTL (T5/T8) Lamps

WIF 91128 SG	1 x 28 W FTL (T5)	₹ 1400
WIF 91228 SG	2 x 28 W FTL (T5)	₹ 1800
WIF 91136 SG	1 x 36 W FTL (T8)	₹ 1350
WIF 91236 SG	2 x 36 W FTL (T8)	₹ 1800





#### **SAVIOUR**

WIF 30

## Slim energy saving channel suitable for FTL (T5) lamps with bi-directional reflector

WIF 30128 SG	1 x 28 W FTL (T5)	₹	1450
WIF 30128 SGW	1 x 28 W FTL (T5)	₹	1800
WIF 30228 SG	2 x 28 W FTL (T5)	₹	1850
WIF 30228 SGW	2 x 28 W FTL (T5)	₹	2200



## ΟΡΤΙΜΑ

**WIF 14** 

## Industrial channel with pre-coated sheet steel suitable for T8 lamps

WIF 14240	2 x 36/40 W FTL (T8)	₹ 1550
WIF 14240 SG	2 x 36/40 W FTL (T8)	₹ 1650
WIF 14240 SGW	2 x 36/40 W FTL (T8)	₹ 2000



### ΟΡΤΙΜΑ

WIF 14

## Industrial channel with pre-coated sheet steel suitable for T8 lamps

WIF 14140	1 x 36/40 W FTL (T8)	₹ 1050
WIF 14140 SG	1 x 36/40 W FTL (T8)	₹ 1150
WIF 14140 SGW	1 x 36/40 W FTL (T8)	₹ 1500



#### ΟΡΤΙΜΑ

WIF 36

#### Slim channel with bi-directional reflector suitable for T8 lamps

WIF 36140 S	1 x 36/40 W FTL (T8)	₹ 1500
WIF 36140 SGS	1 x 36/40 W FTL (T8)	₹ 1600
WIF 36140 SGWS	1 x 36/40 W FTL (T8)	₹ 1950



**OPTIMA** 

WIF 36

### Slim channel with bi-directional reflector suitable for T8 lamps

WIF 36240 S	2 x 36/40 W FTL (T8)	₹ 1800
WIF 36240 SGS	2 x 36/40 W FTL (T8)	₹ 2050
WIF 36240 SGWS	2 x 36/40 W FTL (T8)	₹ 2450



#### WCF 12 SERIES

WCF 12

#### Industrial fluorescent channel suitable for T8 lamps

WCF 12136	1 x 36 W FTL (T8)	₹ 1050
WCF 12136 SG	1 x 36 W FTL (T8)	₹ 1150
WCF 12136 SGW	1 x 36 W FTL (T8)	₹ 1500

## **INDUSTRIES**



### WCF 12 SERIES

WCF 12

#### Industrial fluorescent channel suitable for T8 lamps

WCF 12236	2 x 36 W FTL (T8)	₹ 1550
WCF 12236 SG	2 x 36 W FTL (T8)	₹ 1650
WCF 12236 SGW	2 x 36 W FTL (T8)	₹ 1950



### WCF 26 SERIES

WCF 26

## Industrial fluorescent channel with stove enamelled reflector suitable for T8 lamps

WCF 26136	1 x 36 W FTL (T8)	₹ 1650
WCF 26136 SG	1 x 36 W FTL (T8)	₹ 1750
WCF 26136 SGW	1 x 36 W FTL (T8)	₹ 2100

Please add Rs. 700 to the above prices for fixtures with VE reflectors (WCF 41)



## WCF 26 SERIES

WCF 26

## Industrial fluorescent channel with stove enamelled reflector suitable for T8 lamps

WCF 26236	2 x 36 W FTL (T8)	₹ 2200
WCF 26236 SG	2 x 36 W FTL (T8)	₹ 2300
WCF 26236 SGW	2 x 36 W FTL (T8)	₹ 2650

Please add Rs. 700 to the above prices for fixtures with VE reflectors (WCF 41)



CAPSULE

WIF 83

## Industrial corrosion proof IP 65 luminaire suitable for FTL (T5) lamps

WIF 83228 SG	2 x 28 W FTL (T5)	₹	4500
WIF 83228 SGW	2 x 28 W FTL (T5)	₹	4600
WIF 83228 SGA	2 x 28 W FTL (T5)	₹	5000



#### CAPSULE

WIF 83

## Industrial corrosion proof IP 65 luminaire suitable for FTL (T5) lamps

· · · ·		
WIF 83114 SGW	1 x 14 W FTL (T5)	₹ 1900
WIF 83128 SG	1 x 28 W FTL (T5)	₹ 3150
WIF 83128 SGW	1 x 28 W FTL (T5)	₹ 3500
WIF 83128 SGA	1 x 28 W FTL (T5)	₹ 3900







#### CAPSULE

WIF 83

## Industrial corrosion proof IP 65 luminaire suitable for FTL (T8) lamps

WIF 83136	1 x 36 W FTL (T8)	₹ 3150
WIF 83136 SG	1 x 36 W FTL (T8)	₹ 3250
WIF 83136 SGW	1 x 36 W FTL (T8)	₹ 3600
WIF 83136 SGA	1 x 36 W FTL (T8)	₹ 4200



### CAPSULE

WIF 83

## Industrial corrosion proof IP 65 luminaire suitable for FTL (T8) lamps

WIF 83236	2 x 36 W FTL (T8)	₹ 4200
WIF 83236 SG	2 x 36 W FTL (T8)	₹ 4300
WIF 83236 SGW	2 x 36 W FTL (T8)	₹ 4650
WIF 83236 SGA	2 x 36 W FTL (T8)	₹ 5050



### KUBE

WHM/S 68

#### Intergal wide beam midbay luminaire with aluminium reflector

WHM 68250	1 x 250 W HPMV	₹ 5400
WHS 68150	1 x 150 W HPSV (E)	₹ 4850
WHS 68250	1 x 250 W HPSV (E)	₹ 5450



#### KUBE

WHM/S 69

#### Intergal highbay luminaire with aluminium reflector

WHM 69250	1 x 250 W HPMV	₹ 5900
WHM 69400	1 x 400 W HPMV	₹ 6450
WHS 69250	1 x 250 W HPSV (E)	₹ 5950
WHS 69400	1 x 400 W HPSV (E)	₹ 7000





WHM/S/H 78

## Enclosed wide beam integral midbay luminaire with aluminium reflector

WHM 78250	1 x 250 W HPMV	₹	6050
WHS 78150	1 x 150 W HPSV (E)	₹	5700
WHS 78250	1 x 250 W HPSV (E)	₹	6200
WHH 78250 SL60	1 x 250 W MHL (E) [WLH 250W/E/MB/N]	₹	5850
WHH 78250	1 x 250 W MHL (E)	₹	6200



### **KUBE**

WHS/H 79

#### Enclosed integral Highbay luminaire with aluminium reflector

WHS 79250	1 x 250 W HPSV (E)	₹	7200
WHS 79400	1 x 400 W HPSV (E)	₹	8250
WHH 79250 SL60	1 x 250 W MHL (E)[WLH 250W/E/MB/N]	₹	6850
WHH 79250	1 x 250 W MHL (E)	₹	7200
WHH 79400 SL60	1 x 400 W MHL (E)[WLH 400W/E/MB/N]	₹	7500
WHH 79400	1 x 400 W MHL (E)	₹	8250

## **INDUSTRIES**



#### KUBE

WHM 79

## Enclosed integral Highbay luminaire with aluminium reflector

WHM 79250	1 x 250 W HPMV	₹ 7150
WHM 79400	1 x 400 W HPMV	₹ 7750



### **TECHNIK**

WHM/S 28

#### Industrial Midbay luminaire with aluminium reflector

WHM 28250	1 x 250 W HPMV	₹	5700
WHS 28150	1 x 150 W HPSV (E)	₹	5500
WHS 28250	1 x 250 W HPSV (E)	₹	6200

## **TECHNIK**

## tool-free maintenance

Uniquely designed hingeable control gear compartment provides direct access for easy and quick maintenance





### TECHNIK

WHM/S 65

### Enclosed Highbay luminaire wide beam with aluminium reflector

WHM 65250	1 x 250 W HPMV	₹ 7550
WHM 65400	1 x 400 W HPMV	₹ 8600
WHS 65250	1 x 250 W HPSV (E)	₹ 7900
WHS 65400	1 x 400 W HPSV (E)	₹ 9000



#### **TECHNIK**

WHM/S 25

#### Industrial Highbay wide beam luminaire with aluminium reflector

WHM 25250	1 x 250 W HPMV	₹ 6400
WHM 25400	1 x 400 W HPMV	₹ 7000
WHS 25250	1 x 250 W HPSV (E)	₹ 6900
WHS 25400	1 x 400 W HPSV (E)	₹ 8000



#### **TECHNIK**

WHH 65

### Enclosed Highbay luminaire wide beam with aluminium reflector

	WHH 65250 SL60	1 x 250 W MHL (E)[WLH 250W/E/MB/N]	₹	7550
	WHH 65250	1 x 250 W MHL (E)	₹	7900
	WHH 65400 SL60	1 x 400 W MHL (E)[WLH 400W/E/MB/N]	₹	8250
	WHH 65400	1 x 400 W MHL (E)	₹	9000
- 1				





### TECHNIK

WHM/S/H 66

#### Enclosed Midbay luminaire with aluminium reflector

WHM 66250	1 x 250 W HPMV	₹	7100
WHS 66250	1 x 250 W HPSV (E)	₹	7300
WHH 66150	1 x 150 W MHL (E)	₹	6500
WHH 66250 SL60	1 x 250 W MHL (E)[WLH 250W/E/MB/N]	₹	6950
WHH 66250	1 x 250 W MHL (E)	₹	7300



### RADBAY

WHM/S 48

#### IP 65 totally enclosed integral vertical mounted highbay luminaire

WHM 48250	1 x 250 W HPMV	₹ 7000
WHM 48400	1 x 400 W HPMV	₹ 7500
WHS 48150	1 x 150 W HPSV (E)	₹ 6650
WHS 48250	1 x 250 W HPSV (E)	₹ 7150
WHS 48400	1 x 400 W HPSV (E)	₹ 8100



#### RADBAY

WHH 48

IP 65 Totally enclosed integral vertical mounted highbay luminaire

WHH 48250 SL60	1 x 250 W MHL (E)[WLH 250W/E/MB/N]	₹	6800
WHH 48250	1 x 250 W MHL (E)	₹	7150
WHH 48400 SL60	1 x 400 W MHL (E)[WLH 400W/E/MB/N]	₹	7300
WHH 48400	1 x 400 W MHL (E)	₹	8050



#### RADBAY

WHM/S/H 49

IP 65 Totally enclosed integral vertical mounted midbay luminaire

WHM 49250	1 x 250 W HPMV	₹	7000
WHS 49150	1 x 150 W HPSV (E)	₹	6400
WHS 49250	1 x 250 W HPSV (E)	₹	6850
WHH 49250 SL60	1 x 250 W MHL (E)[WLH 250W/E/MB/N]	₹	6550
WHH 49250	1 x 250 W MHL (E)	₹	6900

DID YOU KNOW

## WHH 96

Wipro Lighting conceptualized and designed special lighting luminaires that added a new dimension to the aesthetics and functionality of new-age petrol pumps.



## **INDUSTRIES**



### WHH 96 SERIES

WHH 96

#### IP 65 Totally enclosed integral lowbay luminaire

WHH 96070 S	1 x 70 W MHL (double ended)	₹ 5900
WHH 96150 S	1 x 150 W MHL (double ended)	₹ 6500
WHH 98250 S	1 x 250 W MHL (T)	₹ 7700



#### NEO

WHH 91

Integral totally enclosed lowbay luminaire suitable for Metal Halide Lamps – MHL ( Double ended )

WHH 91070 symmetric 1 x 70 W MHL / CDMT (double ended) ₹ 6200 WHH 91150 symmetric 1 x 150 W MHL / CDMT (double ended) ₹ 6750



## WELLGLASS

**WWP 62** 

## IP 65 Integral Wellglass luminaire suitable for CFL (TC-D)/TC-DE) lamps

WWP 62218	2 x 18 W CFL (TC-D)	₹	2350
WWP 62218 SG	2 x 18 W CFL (TC-DE)	₹	2750

For above fixture with stove enamelled reflector (WWP 63218/63226) add Rs. 315/- to the above prices. For above fixture with vitreous enamelled reflector (WWP 64218/64226) add Rs. 430/- to the above prices.



#### **WELLGLASS**

WWS/H 62

IP 65 Integral Wellglass luminaire suitable for MHL & HPSV lamps			
WWS 62070	70 W HPSV (E) with internal starter	₹	3000
WWS 62071	70 W HPSV (E) without internal starter	₹	3200
WWH 62070	70 W MHL (E)	₹	3200

For above fixture with stove enamelled reflector (WWS/H 63070/71) add Rs. 315/- to the above prices. For above fixture with vitreous enamelled reflector (WWS/H 64070/71) add Rs. 430/- to the above prices.



#### WELLGLASS

WWM 54

#### IP 65 Integral Wellglass luminaire

WWM 54080*	1 x 80 W HPMV (BC lampholder)	₹	3500
WWM 54125*	1 x 125 W HPMV (BC lampholder)	₹	3600

\*Incase required with ES cap, suffix ES to cat. no. For above fixture with stove enamelled reflector (WWM 52080/52125)

add Rs. 315/- to the above prices.

For above fixture with vitreous enamelled reflector (WWM 53080/53125) add Rs. 430/- to the above prices.



#### WELLGLASS

WWS/H 60
----------

#### IP 65 Integral Wellglass luminaire suitable for MHL & HPSV lamps

WWS 60150	150 W HPSV (E)	₹	5250
WWH 60150	150 W MHL (E)	₹	5250

For above fixture with stove enamelled reflector (WWS/H 61150 ) add Rs. 315/- to the above prices. For above fixture with vitreous enamelled reflector (WWS/H 61150 VE)

add Rs. 430/- to the above prices.





## WELLGLASS

WWG/M/S 10

#### IP 65 Non-integral Wellglass luminaire

WWG 10100	1 x 100 W GLS	₹	1700
WWM 10080*	1 x 80 W HPMV (BC lampholder)	₹	1800
WWM 10125*	1 x 125 W HPMV (BC lampholder)	₹	1800
WWS 10070	1 x 70 W HPSV (E) with internal starter	₹	1800

\*Incase required with ES cap, suffix ES to cat. no. For above fixture with stove enamelled reflector (WWR 11) add Rs. 450/- to the above prices. For above fixture with vitreous enamelled reflector (WWR 12) add Rs. 540/- to the above prices. Note: Please order suitable Control Gear Box from pg 65



<b>WKP 14</b>
WKP 14

1 x 9 W CFL (TC-S)

CFL bulk head

WKP 14109

₹ 1050



### WELLGLASS

WWM/S 30

#### IP 65 Non-integral Wellglass luminaire

WWM 30250	1 x 250 W HPMV	₹ 2300
WWS 30150	1 x 150 W HPSV (E)	₹ 2300
For above fixture with	stove enamelled reflector (WWR 31)	

add Rs. 450/-to the above prices. For above fixture with vitreous enamelled reflector (WWR 32) add Rs. 540/- to the above prices. Note: Please order suitable Control Gear Box from page 65





## **CLEANROOM & STERILE AREAS**





#### VISION

WIP 43

## Recess mounted IP 54 bottom opening type cleanroom luminaire suitable for CFL (TC-L) lamps

WIP 43236	2 x 36 W CFL (TC-L)	₹ 6400
WIP 43236 SG	2 x 36 W CFL (TC-L)	₹ 6600
WIP 43236 SGW	2 x 36 W CFL (TC-L)	₹ 6900
WIP 43236 SGA	2 x 36 W CFL (TC-L)	₹ 7200



#### VISION

WIP 43

## Recess mounted IP 54 bottom opening type cleanroom luminaire suitable for CFL (TC-L) lamps

WIP 43336	3 x 36 W CFL (TC-L)	₹ 7200
WIP 43336 SG	3 x 36 W CFL (TC-L)	₹ 7400
WIP 43336 SGW	3 x 36 W CFL (TC-L)	₹ 8200
WIP 43336 SGA	3 x 36 W CFL (TC-L)	₹ 8700



#### VISION

WIF 42

## Recess mounted IP 54 bottom opening type cleanroom luminaire suitable for FTL (T8) lamps

WIF 42236	2 x 36 W FTL (T8)	₹ 5900
WIF 42236 SGW	2 x 36 W FTL (T8)	₹ 6450
WIF 42236 SGA	2 x 36 W FTL (T8)	₹ 6750





VISION

WIP 53

Surface mounted IP 54 bottom opening type cleanroom luminaire suitable for CFL (TC-L) lamps

WIP 53236	2 x 36 W CFL (TC-L)	₹ 6500
WIP 53236 SG	2 x 36 W CFL (TC-L)	₹ 6700
WIP 53236 SGW	2 x 36 W CFL (TC-L)	₹ 7000
WIP 53236 SGA	2 x 36 W CFL (TC-L)	₹ 7500



VISION

WIP 53

Surface mounted IP 54 bottom opening type cleanroom luminaire suitable for CFL (TC-L) lamps

WIP 53336	3 x 36 W CFL (TC-L)	₹ 7300
WIP 53336 SG	3 x 36 W CFL (TC-L)	₹ 7700
WIP 53336 SGW	3 x 36 W CFL (TC-L)	₹ 8200
WIP 53336 SGA	3 x 36 W CFL (TC-L)	₹ 9600



VISION

WIF 52

Surface mounted IP 54 bottom opening type cleanroom luminaire suitable for FTL (T8) lamps

WIF 52236	2 x 36 W FTL (T8)	₹ 6100
WIF 52236 SG	2 x 36 W FTL (T8)	₹ 6200
WIF 52236 SGW	2 x 36 W FTL (T8)	₹ 6550
WIF 52236 SGA	2 x 36 W FTL (T8)	₹ 6950



## Leaders in Cleanroom Lighting

Thorough research and expertise has helped Wipro Lighting to understand the stringent lighting requirements of cleanroom areas. We are the pioneers in the country to develop precise lighting solutions for these high sterile areas.

For any queries on cleanroom lighting applications, contact our nearest branch or write to helpdesk.lighting@wipro.com

## STREETLIGHTS

# WIPRO Applying Thought

### WIPRO LIGHTING PRICE LIST 2012



#### ENZO

WST/H 40

IP 66 die-cast aluminium top maintainable street light with curved toughened glass & pot optics reflector

WST 40150	1 x 150 W HPSV (T)	On Request
WST 40250	1 x 250 W HPSV (T)	On Request
WSH 40150	1 x 150 W MHL (E)	On Request
WSH 40250	1 x 250 W MHL (T)	On Request



### DURO

WST/H 41

nev

IP 66 die-cast aluminium top maintainable street light with curved toughened glass & pot optics reflector

WST 41150	1 x 150 W HPSV (T)	On Request
WST 41250	1 x 250 W HPSV (T)	On Request
WSH 41150	1 x 150 W MHL (E)	On Request
WSH 41250	1 x 250 W MHL (T)	On Request



#### AERO

WST/H 42

IP 66 die-cast aluminium top maintainable street light with curved toughened glass & pot optics reflector

WST 42150	1 x 150 W HPSV (T)	On Request
WST 42250	1 x 250 W HPSV (T)	On Request
WST 42400	1 x 400 W HPSV (T)	On Request
WSH 42250	1 x 250 W MHL (T)	On Request
WSH 42400	1 x 400 W MHL (T)	On Request



### CRUZE

WST/H 50

IP 66 bottom opening die-cast aluminium integral street light

WST 50070	1 x 70 W HPSV (E)	₹ 5700
WST 50150	1 x 150 W HPSV (T)	₹ 6550
WST 50250	1 x 250 W HPSV (T)	₹ 7550
WSH 50150	1 x 150 W MHL (E)	₹ 6550
WSH 50250	1 x 250 W MHL (T)	₹ 7550



## UNO

WST/H 71

IP 66 die-cast aluminium top maintainable street light with curved toughened glass & pot optics reflector with an IP 54 control gear box compartment

WST 71150	1 x 150 W HPSV (T)	₹ 9000
WST 71250	1 x 250 W HPSV (T)	₹ 9550
WSH 71150	1 x 150 W MHL (E)	₹ 9000
WSH 71250	1 x 250 W MHL (T)	₹ 9550



## STREETLIGHTS



#### EXPRESS

WSM/S/H 24

IP 65 pot	optics	silverised	finish	street	light
-----------	--------	------------	--------	--------	-------

WSM 24080*	1 x 80 W HPMV (BC lampholder)	₹	3800
WSM 24125*	1 x 125 W HPMV (BC lampholder)	₹	4000
WSS 24070	1 x 70 W HPSV (E) with internal starter	₹	4000
WSS 24071	1 x 70 W HPSV (E) without internal starter	₹	4200
WSH 24070	1 x 70 W MHL (E)	₹	4200
* in case required	with ES cap, suffix ES to the cat no.		



#### VERVE

WSF 12

Sleek and trendy IP65 FTL (T5) street light

WSF 12414 SGW	4 x 14 W FTL (T5)	₹	7000
WSF 12424 SG	4 x 24 W FTL (T5)	₹	7850



## EXPRESS WST/H 25

IP 65 pot optics silverised finish street light

WST 25150 S	1 x 150 W HPSV (T)	₹ 4850
WST 25250	1 x 250 W HPSV (T)	₹ 6300
WSH 25150 S	1 x 150 W MHL (E)	₹ 4850
WSH 25250	1 x 250 W MHL (T)	₹ 6300

			new
A. Com	WSF 14		
Sleek and efficient	IP65 FTL (T5) street light		
WSF 14214 SG	2 x 14 W FTL (T5)	₹	3400
WSF 14224 SG	2 x 24 W FTL (T5)	₹	3550





### WSF 15 SERIES

Street light with deep drawn aluminium housing and acrylic cover

WSF 15140	1 x 36/40 W FTL (T8)	₹ 2650
WSF 15240	2 x 36/40 W FTL (T8)	₹ 3300





 LUMINO

 WSP 13

 Compact fluorescent IP 65 CFL streetlight

 WSP 13236 SG
 2 x 36 W CFL (TC-L)

 ₹
 3100

 WSP 13336 SG
 3 x 36 W CFL (TC-L)

 ₹
 5300



WSP 11

WSP 11

Silverised finish CFL (Compact Fluorescent Lamp) street light

WSP 11136 1 x 36

1 x 36 W CFL (TC-L)

₹ 2000

₹ 2100

₹ 2250



## WPM/S 27 SERIES

WPM/S 27

Integral post top

WPM 27080*	1 x 80 W HPMV (BC lampholder)	₹	4750
WPM 27125*	1 x 125 W HPMV (BC lampholder)	₹	4850
WPS 27070	1 x 70 W HPSV (E) (with internal starter)	₹	4700
WPS 27071	1 x 70 W HPSV (E) (without internal starter)	₹	4850
* In case required w	th ES cap, suffix ES to the cat no.		





Designed with engineering perfection, IP 67 and IK 09 construction of MAGNUS, makes it a perfect choice in adverse environmental conditions such as tunnels, manufacturing areas, ware houses etc.

## FLOODLIGHTS








AREA

WFH 56

Compact IP65 integral floodlight with symmetric beam distribution

WFH 56070	1 x 70 W MHL (HIT-DE)	₹ 4500







VECTOR

WFH 51

IP 65 Integral floodlight with symmetric wide beam reflector

WFH 51070	1 x 70 W MHL (double ended)	₹ 5850
WFH 51150	1 x 150 W MHL (double ended)	₹ 6050





### VECTOR

WFT/H 52

#### IP 65 Integral floodlight with symmetric wide beam reflector

WFT 52150	1 x 150 W HPSV (T)	₹ 7350
WFT 52250	1 x 250 W HPSV (T)	₹ 8350
WFT 52400	1 x 400 W HPSV (T)	₹ 8850
WFH 52250	1 x 250 W MHL (T)	₹ 8350
WFH 52400	1 x 400 W MHL (T)	₹ 8850

## **FLOODLIGHTS**





#### WFZ 42

WFZ 42

Non-integral symmetric floodlight with wide beam reflector

WFZ 42250	1 x 250 W HPSV (T) / MHL (T)	₹ 4200
WFZ 42400	1 x 400 W HPSV (T)/ MHL (T)	₹ 4200
Note: Please ord	ler suitable Control Gear Box from page no. 65	

WFZ 31 SERIES

WFZ 31

IP 65 non-integral heavy duty floodlight with symmetric circular narrow beam reflector

WFZ 31250	1 x 250 W HPMV / HPSV(E/T) / MHL	₹ 6000
WFZ 31400	1 x 400 W HPMV / HPSV(E/T) / MHL	₹ 6000
Noto, Diagon anda	r quitable Central Cear Bay from page no. CE	

Note: Please order suitable Control Gear Box from page no. 65



WFZ 68250	2 x 250 W HPSV (T) / MHL (T)	₹ 6700
WFZ 68400	2 x 400 W HPSV (T)/ MHL (T)	₹ 6700

Note: Please order Suitable control box from page no. 65







### Poles

In the past couple of years, street lighting has transformed from merely lighting the streets to beautification of urban spaces. This has enhanced the role of aesthetics and efficiency in Street lighting, thus, leading to the concept of Street Furniture, which comprises of aesthetically appealing luminaires and various types of Poles.

Wipro Lighting offers comprehensive range of Poles in various categories including Swaged Poles, Octagonal Poles, Conical Poles in various heights and specifications. Decorative Poles and Brackets are also available on request.

The Design & Specification of the Poles and the luminaires depend on the type of application.

## High Mast Lighting

High mast lighting is currently the most efficient and cost effective way of illuminating large outdoor areas like industrial areas, highways and intersections, rail yards, container storage areas, truck terminals, prisons, public parks, campuses, sports arena and shopping center parking lots.

High Masts can be mounted at considerable heights, thus rendering uniform illumination to the entire area. It also enables easier installation and maintenance of luminaires due to motorized controls that lowers and raises the luminaires. The sleek High Mast Lighting is also aesthetically superior to the conventional lattice structures or lower height poles.

Wipro Lighting offers comprehensive range of solutions in High Masts. The range is available in standard heights, 12.5 / 16 / 20 / 25 / 30 metres. All these options are available in various luminaire combinations depending upon lighting design requirements.

High Masts and High Wattage floodlights for specific applications such as stadium lighting are also available.

Wipro Lighting has a dedicated team of Lighting Design Engineers located across India to recommend a comprehensive solution as per customer requirements. For more Techno - Commercial details on Poles and High Mast Lighting, contact our nearest Branch or write to helpdesk.lighting@wipro.com.

## LANDSCAPES

1





### **FANTASY BOLLARD**

FBP 31

Decorative bollard with glare free diffused light, suitable for CFL (TC-D) lamps

FBP 31118	1 x 18 W CFL (TC-D)	₹ 18600
FBP 31126	1 x 26 W CFL (TC-D)	₹ 19000



### **FANTASY BOLLARD**

FBP 32

Die cast aluminium bollard with UV stabilized polycarbonate diffuser, suitable for CFL(TC-D) lamps

FBP 32118	1 x 18 W CFL (TC-D)	₹ 3750
FBP 32126	1 x 26 W CFL (TC-D)	₹ 3900



## **URBANO WALL LIGHT**

UWH 11

Wall-mounted up-downlight in die cast aluminium housing with clear toughened glass, suitable for HIT-CE lamps

UWH 11070B*	1 x 70 W HIT-CE	₹ 14950
UWH 11070S*	1 x 70 W HIT-CE	₹ 15550

\*Suffix B stands for black color and Suffix S stands for silver color



FANTA	SY W	/ALL	LIGHT

FWP 22

Wall mounted die cast aluminium downlight, suitable for CFL (TC-T) lamps

FWP 22118

1 x 18 W CFL (TC-T)

₹ 5900

### DID YOU KNOW

## **Outdoors come alive**

First in the country to launch international class landscape lighting products. These luminaires create stunning lighting effects and have best-in-class ingress protection.

















effective from 1st June 2012

## LANDSCAPES



#### FANTASY WALL LIGHT

₹ 3800

FWP 41

Wall or ceiling light in reinforced thermoplastic housing & vandal resistant polycarbonate diffuser, suitable for CFL (TC-D) lamps

FWP 41218

2 x 18 W CFL (TC-D)



#### FANTASY WALL LIGHT

FWP 42

Wall light in reinforced thermoplastic housing and vandal resistant polycarbonate diffuser, suitable for CFL (TC-D) lamps

FWP 42118	1 x 18 W CFL (TC-D)	Circular	₹ 1500
FWP 42126	1 x 26 W CFL (TC-D)	Circular	₹ 1650



## FANTASY WALL LIGHT

FWP 47

Wall light in reinforced thermoplastic housing and vandal resistant polycarbonate diffuser, suitable for CFL (TC-D) lamps

FWP 47118	1 x 18 W CFL (TC-D)	Square	₹ 1500
FWP 47126	1 x 26 W CFL (TC-D)	Square	₹ 1650



### **URBANO PATHWAY**

UPH 21

Decorative pathway luminaire with symmetrical indirect light distribution, suitable for HIT-CE lamps

UPH 21070B*	1 x 70 W HIT-CE	₹ 32200
UPH 21070S*	1 x 70 W HIT-CE	₹ 32800
UPH 21150B*	1 x 150 W HIT-CE	₹ 33350
UPH 21150S*	1 x 150 W HIT-CE	₹ 33950

\* Prices are without pole. Suffix B stands for black color and Suffix S stands for silver color



#### **URBANO PATHWAY**

UPH 11

Decorative pathway luminaire in die cast aluminium housing and clear PMMA diffuser; suitable for HIE (MHL) lamps

UPH 11070B*	1 x 70 W HIE	₹ 32200
UPH 11070S*	1 x 70 W HIE	₹ 32800

\* Prices are without pole

\* Suffix B stands for black color and Suffix S stands for silver color



### **URBANO PATHWAY**

UPH 31

Decorative indirect light pathway luminaire with cone shaped anodised high purity aluminium reflector; suitable for HIT-CE lamps

UPH 31070B*	1 x 70 W HIT-CE	₹ 26200
UPH 31070S*	1 x 70 W HIT-CE	₹ 26750
UPH 31150B*	1 x 150 W HIT-CE	₹ 27350
UPH 31150S*	1 x 150 W HIT-CE	₹ 27900

\* Prices are without pole. Suffix B stands for black color and Suffix S stands for silver color

All luminaire prices are without lamps





### FANTASY PATHWAY

FPH 68

Die cast aluminium pathway light

FPH 68070*	1 x 70 W MHL HIT-DE	₹17250
FPH 68150*	1 x 150 W MHL HIT-DE	₹17550

\* Prices are without pole



#### **FANTASY PATHWAY**

FPP 21

Post top luminaire with diffused acrylic globe, suitable for CFL (TC-EL) lamps

FPP 21115	1 x 15 W CFL (TC-EL)	₹ 1800
FPP 21123	1 x 23 W CFL (TC-EL)	₹ 1800



FANTASY PATHWAY

FPS 31

Post top luminaire with clear acrylic globe and refractor, suitable for HPSV lamp

1 x 70 W HPSV (E)

FPS 31070

₹ 9600

₹ 3400



FANTASY DRIVEOVER

FDH 31

Drive over with housing in die cast aluminium and clear toughened glass, suitable for metal halide lamp

FDH 31070 1 x 70 W HIT

₹ 29000



## FANTASY DRIVEOVER

FDQ 45

Decorative driveover with housing in die cast aluminium, clear toughened glass, suitable for PAR 20 mains voltage halogen lamp

FDQ 45050

1 x 50 W Halogen PAR-20



## FANTASY DRIVEOVER

FDQ 46

Decorative driveover with housing in die cast aluminium, stainless steel ring suitable for PAR 20 mains voltage halogen lamps

FDQ 46050 1

1 x 50 W Halogen PAR-20

₹ 4350

## LANDSCAPES



### **URBANO FLOODLIGHT**

UFH 11

Symmetrical floodlight with housing in die cast aluminium with clear toughened glass suitable for HIT-CE lamps

UFH 11070B*	1 x 70 W HIT-CE	₹ 12500
UFH 11070S*	1 x 70 W HIT-CE	₹ 13100
UFH 11150B*	1 x 150 W HIT-CE	₹ 15050
UFH 11150S*	1 x 150 W HIT-CE	₹ 15600

\*Suffix B stands for black color and Suffix S stands for silver color



## FANTASY FLOODLIGHT

FFQ 51

Symmetrical bush light with housing in die cast aluminium with clear toughened glass suitable for PAR 20 lamps

FFQ 51050	1 x 50 W Halogen PAR 20	₹	1500
FFX 511	Directional Shield	₹	350
FFX 512	Earth Spike	₹	350





### **URBANO STEPLIGHT**

USP 11

Wall recessed step light with housing in die cast aluminium and light direction frame suitable for CFL (TC-D) lamps

USP 11126B*	1 x 26 W CFL (TC-D)	₹ 10050
USP 11126S*	1 x 26 W CFL (TC-D)	₹ 10600

\*Suffix B stands for black color and Suffix S stands for silver color



## **URBANO STEPLIGHT**

USH 11

Wall recessed step light with housing in die cast aluminium and light direction frame suitable for HIT lamps

USH 11070B*	1 x 70 W HIT	₹ 13700
USH 11070S*	1 x 70 W HIT	₹ 14300

\*Suffix B stands for black color and Suffix S stands for silver color



### FANTASY STEPLIGHT

FSP 42

Wall recessed step light with light direction frame in fibre reinforced plastic, suitable for CFL (TC-D) lamps

FSP 42118	1 x 18 W CFL (TC-D)	₹ 2800
FSP 42126	1 x 26 W CFL (TC-D)	₹ 2900





### **URBANO UNDERWATER**

UUQ 11

Recessed underwater projector for lighting small pools and water bodies upto 2 m height suitable for halogen lamps

UUQ 11050*	1 x 12V/50W	₹	15050
Recess moun	ted transformer housing along with tr	ansform	ier
FUQ 21050	Control Gear Box suitable for 50 W Dichroic halogen lamp	₹	5700
*Please order FUQ 21050 separately			

Ø

### FANTASY UNDERWATER

FUQ 11

Surface mounted heavy duty underwater luminaire for<br/>fountain lighting and suitable for halogen lampsFUQ 11050\*1 x 12V/50W₹7900Recess mounted transformer housing along with transformerFUQ 21050Control Gear Box suitable for<br/>50 W Dichroic halogen lamp₹5700

\*Please order FUQ 21050 separately



## FANTASY UNDERWATER

FUQ 12

Recess mounted heavy duty underwater luminaire for swimming pool lighting and suitable for halogen lamps

FUQ 12050*	1 x 12V/50W	₹	13000
Recess mounted trar	sformer housing along with transf	orm	ier
FUQ 21050	Control Gear Box suitable for	₹	5700
	50 W Dichroic halogen lamp		

\*Please order FUQ 21050 separately




#### **URBANO UNDERWATER**

UUQ 21


Surface mounted underwater projector for lighting sculptures and water bodies upto 2 m height suitable for halogen lamps

UUQ 21050*	1 x 12V/50W		12600
Recess mounted tran	sformer housing along with transf	orm	ier
FUQ 21050	Control Gear Box suitable for 50 W Dichroic halogen lamp	₹	5700
	SO W DICITOR Halogen lamp		

\*Please order FUQ 21050 separately



## ACCESSORIES





## WGM 16/56

WGM 16/56

Control gear boxes for HPMV lamps

		16 series	56 series
WGM 16/ 56080	1 x 80 W HPMV	₹ 2750	₹ 3150
WGM 16/ 56125	1 x 125 W HPMV	₹ 2850	₹ 3250
WGM 16/ 56250	1 x 250 W HPMV	₹ 3800	₹ 4250
WGM 16/ 56400	1 x 400 W HPMV	₹ 4250	₹ 4800
Control gear boxes	s for HPSV lamps		
WGS 16/ 56070	1 x 70 W HPSV (E) (with internal starter)	₹ 3100	₹ 3250
WGS 16/ 56071	1 x 70 W HPSV (E) (without internal starter)	₹ 3350	₹ 3500
WGS 16/ 56150	1 x 150 W HPSV	₹ 3800	₹ 4300
WGS 16/ 56250	1 x 250 W HPSV	₹ 4800	₹ 5200
WGS 16/ 56400	1 x 400 W HPSV	₹ 5550	₹ 6100
Control gear boxes	s for Metal Halide lamps	5	
WGH 16/ 56070	1 x 70 W MHL	₹3100	₹ 3250
WGH 16/ 56150	1 x 150 W MHL	₹ 3800	₹ 4300
WGH 16/ 56250	1 x 250 W MHL	₹ 4800	₹ 5200
WGH 16/ 56400	1 x 400 W MHL	₹ 5550	₹ 6100



## WGS/H 59 WGS/H 59

Control gear boxes for HPSV and MHL lamps

WGS/H 59250	2 x 250 W HPSV(T)/ MHL(T)	₹ 9500
WGS/H 59400	2 x 400 W HPSV(T)/ MHL(T)	₹ 12800





#### WBS/H 56 and 57

WBS/H 56 and 57

Open Construction Ballasts for HPSV/MH Lamps

WBS/H 56070	1 x 70 W HPSV/MH	₹ 1200
WBS/H 57070*	1 x 70 W HPSV/MH	₹ 1200
WBS/H 56150	1 x 150 W HPSV/MH	₹ 2050
WBS/H 57150*	1 x 150 W HPSV/MH	₹ 2050
WBS/H 56250	1 x 250 W HPSV/MH	₹ 2700
WBS/H 56400	1 x 400 W HPSV/MH	₹ 3800

\* WBS/H 57070 series of ballast is suitable for WWS62 series of well glass \*WBS/H 57150 series of ballast is suitable for WWS60 series of well glass



### Starter/ Ignitor

WEH 24/29/35/45

Starter/ Ignitor

WEH 24001	Ignitor for 70/150/250/400 W HPSV/ MHL for 5 mts. striking distance	₹	300
WEH 29001	Ignitor for 70/150/250/400 W HPSV/ MHL for 30 mts. striking distance	₹	400
WEH 35001	Super imposed pulse ignitor for 35/70/150/250/400W MHL	₹	550
WEH 45001	Super imposed pulse ignitor (stud mounted) for 35/70/150 W MHL	₹	650



### WBM 15/ WBS 20/ WBH 26

WBM 15/ WBS 20 / WBH 26

Ballasts for HPMV lamps

WBM 15080/16080	1 x 80 W HPMV	₹	1150
WBM 15125/16125	1 x 125 W HPMV	₹	1200
WBM 15250	1 x 250 W HPMV	₹	2150
WBM 15400	1 x 400 W HPMV	₹	2700

#### Ballasts for HPSV lamps

WBS 20070/23070*	1 x 70 W HPSV	₹ 1150
WBS 20150/24150*	1 x 150 W HPSV	₹ 1900
WBS 20250	1 x 250 W HPSV	₹ 2650
WBS 22400	1 x 400 W HPSV	₹ 3800

\*WBS 23070 is suitable for WWS 62 series and WBS 24150 is suitable for WWS 60 series

#### Ballasts for Metal Halide lamps

Lamp Wattage	Suitable for 3 wire ignitor	Suitable for Super imposed pulse ignitor		
35 W	_	WBH 15035	₹	1200
70 W	WBH 26070/28070*	WBH 25070	₹	1250
150 W	WBH 26150/24150*	WBH 25150	₹	1950
250 W	WBH 26250	WBH 25250	₹	2700
400 W	WBH 28400	WBH 27400	₹	3900

\*WBH 28070 is suitable for WWH 62 series of luminaires, and WBH 24150 is suitable for WWH 60 series of wellglass

# discontinued products and technical details & terms and conditions

Series	Cat No.	Price
	MWS	
Etern	WVP 57236	₹ 3950
	WVP 24236	₹ 4550
	WVP 24336	₹ 5600
	WVP 25136	₹ 2800
	WVP 25236	₹ 3250
	WVP 25118	₹ 2050
	WVP 25218	₹ 2300
	WVP 25126	₹ 2200
Crescent	WVP 25226	₹ 2450
	WVP 44236	₹ 4900
	WVP 45136	₹ 3100
	WVP 45236	₹ 3650
	WVP 45118	₹ 2350
	WVP 45218	₹ 2600
	WVP 45126	₹ 2450
	WVP 45226	₹ 3450

Series	Cat No.	Price	
	WCP 17236	₹ 4350	
WCP 17 Series	WCP 17336	₹ 5400	
	WCP 17236NSR	₹ 3250	
	WCP 17218	₹ 2200	
	WCP 17236SGWR	₹ 3600	
Stellar	WVP 20336	₹ 5200	
	WCF 70140	₹ 3450	
WCF 70 Series	WCF 70140SGW	₹ 3950	
Street & Flood			
Lumina CEL Streatlight	WSP 13236	₹ 3250	
Lumino CFL Streetlight	WSP 13336	₹ 5750	
Lumino Fluroscent Streetlight	WSF 14136	₹ 2000	
Constant Elementicate	WFZ 66250	₹ 8200	
Spectra Floodlight	WFZ 66400	₹ 8200	
Landscapes			
Urbana Cailing Light	UCH 11070B	₹ 11850	
Urbano Ceiling Light	UCH 11070S	₹ 11850	

#### **Technical Details**

- 1. All FTL/ CFL luminaires are with slim open type copper ballast (unless otherwise specified).
- 2. The suffix SG in the Cat Nos. stands for Sigma Electronic Ballast.
- 3. The suffix SGW in the Cat Nos. stands for Sigma Warm-start Electronic Ballast.
- 3. The suffix SGA in the Cat nos. stands for Sigma Active Power Factor Correction Ballasts.
- HPSV luminaires suitable for 70W HPSV (I) lamp with internal starter are not wired with external ignitor. All other integral luminaires are wired with external ignitor (Cat no. WEH 24001) for HPSV lamps and Metal Halide lamps. These ignitors are suitable for striking within 5 mts distance.
- 6. External ignitor for striking upto 30 mts distance is WEH 29001 for HPSV and Metal Halide lamps.
- 7. Suitable control gear box for all non-integral products need to be ordered separately.

#### **Terms and Conditions**

- 1. All luminaire prices are without lamps.
- 2. The list prices are inclusive of excise duty at the prevailing rates. In case of any increase in the same it shall be to the customer's account.
- 3. Local levies and taxes, as applicable, will be extra on these list prices.
- 4. Please contact authorised Wipro sales person/ stockists for prices marked as 'On Request'.
- 5. Prices are subject to change without notice.
- 6. All prices are subject to our general terms and conditions of business.
- 7. Authorised sales person and stockists can sell below the list price.
- Items other than those included in the price list, stands withdrawn from the range.
- 9. THIS PRICE LIST SUPERSEDES ALL EARLIER PRICE LISTS.

Innovation and improvement are a way of life at Wipro. All rights reserved. Reproduction of this data in part or in whole without permission is prohibited. Care has been taken to ensure that the information content within is correct. We reserve the right to modify the product without prior intimation.



## Innovation and Design is a way of life at Wipro Furniture

Wipro Furniture Business is a part of \$ 7 bn Wipro Limited with operations, sales offices and dealers in over 27 locations across India, serving customers virtually anywhere in India. Our business office and design center is based out of Bangalore. Our manufacturing facilities are located in Waluj (Aurangabad) and Guduvanchery (Chennai). Since the start of furniture business, the company has created and nurtured over 30 successful sub brands.

At Wipro Furniture we believe that as business grows and work styles change, workspaces too evolve. We research evolving work environments then design, deliver products and services that make these environments work better. Our furniture is designed for people and the way they work today. Our association with international designers like Tim Wallace, Eric Chan, Conrad Marini and others is a conscious effort to bring in International design and research benefits to Indian customers.

Innovation and Design is a way of life at Wipro Furniture. Our focus has always been to create futuristic, vibrant and sustainable products for modern workspace. Layers of bureaucratic process and hierarchy are giving way to new work styles. Now, new generations of employees are bringing a spirit of sharing and collaboration to the workplace. As people move seamlessly between home-office, on-site work teams, and outdoor cafe meetings, modular furniture can significantly increase the flexibility of today's workspace. Our products can help your organisation in bringing change, building attitude and booming productivity.





a Tim Wallace Design



India's first leg and beam based system



Vibrant plus



WIPRO SEATING

For more information write to us at vibrant.solutions@wipro.com website: www.wiprofurniturebusiness.com

### **NORTH-WEST**

STYLE & RELIABILITY

North-West is a Wipro owned brand specializing in LV electricals with an excellent range of modular switches, safety devices, wires etc. North-West is an 19 year old renowned switches brand. We at North-West, design and manufacture the premium quality switchgear, our philosophy is based on core values of STYLE & RELIABILITY.

#### **SWITCHES & SAFETY DEVICES**



Switches and Plates in a variety of finishes, colours and combinations to match exquisite style and unique decor.



Tiny Trip - Modular MCB

An MCB that can be mounted like a switch along with other North-West accessories - for short circuit and overload protection



PC Power Unit (PCPU) is a combination of three 6A sockets, a 15A awitch and suitable plate. It is completely pre-wired and preassembled for easy installation.



Finest range of distribution boxes with superior quality and premium finishes. Available in various sizes suitable for various applications, these products protect installation & human life from electrical hazards.

#### **HOME AUTOMATION & SECURITY SYSTEMS**



#### I-vit Video Surveillance

- Latest technology for CCTV surveillance
- Assured quality and ease of operation
- Reliablility and trustworthiness of brand Wipro



I-square

- Intelligent intrusion and fire alarm system
- 7 Safety Layers 5 layers to warn users against 'Security' breaches by Intruders and 2 layers against life 'Safety' threats due to Fire, Smoke or Gas leakage



- Smart and sleek, plug-n-play video door phone kit
- A simple video phone which helps you identify smartly



- A contemporary lighting control system which can transform the ambience of your room.
- Can switch as well as dim different lights to create a perfect mood – at a press of a single button.
- please contact : northwest.switches@wipro.com website : www.north-west.in toll free : 1-800-425-1969



Wipro offers cutting edge Security and Surveillance solutions which integrate diverse physical security and building technologies to provide a true unified solution with complete situational awareness.

#### **SECURITY & SURVEILLANCE SYSTEMS**



#### Intelligent Security Solutions through:

- Comprehensive range of Electronic Security Systems: Video Surveillance, Video Analytics, Access Control and Biometrics
- High performance CCTV solution with options in HD/ Megapixel/ IP Cameras, Encoders, VMS / NVR, Analog Cameras and DVRs
- Integration with the best in breed VMS/NVR platforms
- Reduced overall system cost: Easy to install, less cabling, no external power through PoE
- Trustworthiness and Reliability of Wipro



Options in Analog cameras and DVRs for a high performance CCTV solution. Complete portfolio of IP cameras in VGA, Megapixel and High Definition resolutions; designed to be used on open platform Video Management Software [VMS] to deliver end-to-end IP CCTV solutions.



Intelligent Video Analytics functionalities enable implementing many advanced features, such as left object detection, people counting and crowd monitoring etc; and real time video analytics to be deployed in the camera on the edge or on the server.



The core of the access control system consists of network controllers and interface panels. The system supports a wide variety of card readers and other peripherals and offers a host of modular software features to choose, suiting various customer requirements.



Biometric systems help secure and monitor critical applications and derive optimum use of the facility. It provides a range of technology capabilities using advanced biometrics. to monitor network security to access control and large-scale identification.

## **Branch Addresses**

E-40/7, Okhla Industrial Area, Phase-II, **New Delhi** – 110 020 Tel:011-41708121/29, email: ratnesh.pande@wipro.com

3, Pretoria Street, 3rd Floor, **Kolkata - 700 071** Tel: 033-22829268/4404-588687 email: dipankar.dutta@wipro.com

203 / 204, Hindustan Kohinoor Complex, Next To HCC, LBS Marg, Vikhroli - West Mumbai - 400 083

Tel: 022-67213755; Fax: 022-67213771 email: amar.paralikar@wipro.com, pushkar.darade@wipro.com

Bhosale Heights, 1195/5, Fergusson College Road, **Pune - 411 005** Tel: 020-25510583 / 25535081 email: nitin.sune@wipro.com, gopalakrishnan.sriram@wipro.com Plot No., 13 A /1, Road No. 9, IDA East Division Nacharam, R.R.Distt., Hyderabad - 500 076 Tel: 040 -27176082/ 27178906/ 27178905 email: anurag.awasthi@wipro.com

No.139, 7th Cross, N S Palya, Off. Bannerghatta Road, Bangalore - 560 076 Tel : 080-41503260 to 41503268 email: sanjay.shekar@wipro.com, jagannivasan.mohanraj@wipro.com,

Door No 33 & 34 - P V G Complex G.K. Industrial Estate, Ganesh Nagar, Alapakkam, **Chennai - 600 116** Tel: 044-32518016, 24769653 email: jude.gomez@wipro.com

S.C.O. - 208 - 209, 3rd Floor Sector - 34A, **Chandigarh - 160 022** Tel: 0172-5018734/ 2660714/ 92161 08102/ 98143 50562 email: rajeev.bharadwaj@wipro.com, rajiv.sharma3@wipro.com

#### Ludhiana

Mobile: 98143 50562 email: rajiv.sharma3@wipro.com

#### Dehradun

Mobile: 98143 50562 email: rajiv.sharma3@wipro.com B - 16 / 17, Palsania Complex, Near T B Hospital, Subhash Nagar Shopping Centre, Jaipur - 320 016 Tel: 0141-2280014 / 2280289 / 97993 93990 email: ambuj.singh@wipro.com

A/210, Fairdeal House, Opp. St. Xavier's Hostel, Swastik Char Rasta, Navrangpura, Ahmedabad - 380 009 Tel: 079-40073546, 9898001521 email: ashish.agrawal4@wipro.com

311, Pujer Complex, Subhanpura,
Baroda - 390 023
Tel: 0265-2395830/35/36/41/45, 9099924867, 9898001521
email: vikramaditya.mishra@wipro.com, ashish.agrawal4@wipro.com



Flat No. 8, Plot No. 191, 1st Floor, Rachna Apartment, Cement Road, Shivaji Nagar, **Nagpur - 440 010** Tel: 0712 - 2569878/ 98812 47167 email: prasad.shiledar@wipro.com

Khasra No.1470/81, P H No.106, Ring Road No.1, Near Jagdamba Mandir, Opp Hotel New Relax, Kushalpur, **Raipur - 492001** Tel: 0771-3265725/ 98812 47167 email: prasad.shiledar@wipro.com

6-J, S R Compound, Lasudia Mori, Opp. Police Station, **Indore - 457 371** Tel: 0731-4023486 / 94250 72138 email: akhilesh.chouhan@wipro.com

#### Bhopal

Mobile: 88782 44344 / 94250 72138 email: pushpendra.singh1@wipro.com akhilesh.chouhan@wipro.com

#### E/149, Transport Nagar, Lucknow Kanpur Road, Lucknow - 226 012 Tel: 0522-2434352 / 94250 72138 email: akhilesh.chouhan@wipro.com

No.41, Chokkampudur Main Road, Sriram Nagar, Telungupalayam Post, **Coimbatore - 641 039** Tel: 0422-2477841 / 2478751/ 96556 93535/ 95260 34545 email: sundar.s35@wipro.com, vimal.t@wipro.com

Mauji 434, Khata No. 40, Ground Floor Bari Pahari transport Nagar, PS Agamkaun **Patna - 800007** Tel: 99030 15566/ 98366 06600 email: dipankar.dutta@wipro.com VI/409-D, Valomkottil Building Opp. BMC, Sea Port-Air Port Road, P.O. Thrikkakkara, **Cochin – 682 021** Mobile: 98950 65656/ 95260 34545 email: e17.mohan@wipro.com vimal.t@wipro.com

Madurai(Tamilnadu) Mobile : 93602 33330/ 95260 34545 Email: vineeth.sonny@wipro.com vimal.t@wipro.com

Kalburgi Building, Opp: NWKSRTC Bus Stand, Gokul Road **Hubli - 580030** Mobile : 94801 56458 / 98234 72275 Email: mohammed.baig1@wipro.com, mayur.more@wipro.com

Advani Business Centre, Nilkamal Arcade, Near Hotel Rajdhani, Atmaram Borkar Road, Panjim, **Goa - 403001** Mobile: 95619 62002 / 98234 72275 email: parikshit.kinari@wipro.com, mayur.more@wipro.com

1-99, Sirigudi Nagar, Yendada Vishakhapatnam - 530 045 Tel: 96184 56143 / 77023 22664 email: ramakrishna.prasad@wipro.com, anurag.awasthi@wipro.com

Hindustan Associates, Plot no. 135, Mancheshwar Industrial Estate, Rasulgarh, **Bhubaneshwar - 751 010** Mobile: 95565 00880 / 99030 15566 email: jayant.sahoo@wipro.com, dipankar.dutta@wipro.com

Lokra Chariali N.H. 37 **Guwahati - 781037** Tel: 98310 69725/ 94350 10627 email: pronab.sinha@wipro.com, amartya.gupta@wipro.com

### Wipro Lighting Advantage

Innovative lighting solutions for indoor and outdoor applications through:

- Energy saving solutions with latest international technologies
- Capability to service multi-locational accounts
- Service commitment : 27 branches and over 300 dedicated stockists
- Ease of contact through help-line (toll-free) & website
- Trustworthiness and Reliability of Wipro



Business Office: **WIPRO LIGHTING** 5<sup>™</sup> FLOOR, GODREJ ETERNIA - C, OLD PUNE-MUMBAI ROAD, SHIVAJINAGAR, PUNE - 411 005 TEL : 020-66098700, FAX : 020-66098777. e-mail : helpdesk.lighting@wipro.com

Registered Office: **WIPRO LIMITED** DODDAKANNELLI, SARJAPUR ROAD, BANGALORE - 560035 TEL : 080-28440011 FAX : 080-28440057

Toll Free No : 1800-209-5-209 www.wiprolighting.com **AUTHORISED STOCKIST**